

State of Indiana

Mitchell E. Daniels, Jr. Governor

Family and Social Services Administration

Michael Gargano Secretary Division of Family Resources

Mike Carr Interim Director

For questions regarding data on this report contact: office.Communications@fssa.IN.gov







Reporting Month: March 2011 Location: Statewide

### TEMPORARY ASSISTANCE FOR NEEDY FAMILIES (TANF)

TANF - REGULAR	March 2011	February 2011	March 2010	Annual Change
Number of families receiving TANF Grants	25,228	26,568	31,045	-18.74%
Total number of grant recipients	62,895	66,490	79,164	-20.55%
Number of adult grant recipients	17,864	19,157	23,442	-23.79%
Number of child grant recipients	45,031	47,333	55,722	-19.19%
Total payments	\$5,163,337	\$5,465,206	\$6,449,369	-19.94%
Average payment per case	\$204.67	\$205.71	\$207.74	-1.48%
Average payment per recipient	\$82.09	\$82.20	\$81.47	0.77%
Number of cases with benefits reduced to zero	2,324	2,424	2,966	-21.65%
Number of recipients with benefits reduced to zero	6,339	6,662	8,293	-23.56%
Number of adult recipients with benefit reduced to zero	2,096	2,196	2,737	-23.42%
Number of child recipients with benefit reduced to zero	4,243	4,466	5,556	-23.63%

TANF - UNEMPLOYED PARENT	March 2011	February 2011	March 2010	Annual Change
Number of families receiving TANF Grants	3,018	3,274	4,500	-32.93%
Total number of grant recipients	11,958	13,027	18,133	-34.05%
Number of adult grant recipients	5,329	5,836	8,152	-34.63%
Number of child grant recipients	6,629	7,191	9,981	-33.58%
Total payments	\$802,271	\$885,315	\$1,223,330	-34.42%
Average payment per case	\$265.83	\$270.41	\$271.85	-2.22%
Average payment per recipient	\$67.09	\$67.96	\$67.46	-0.55%
Number of cases with benefits reduced to zero	397	425	594	-33.16%
Number of recipients with benefits reduced to zero	1,678	1,808	2,467	-31.98%
Number of adult recipients with benefit reduced to zero	742	797	1,139	-34.86%
Number of child recipients with benefit reduced to zero	936	1,011	1,328	-29.52%

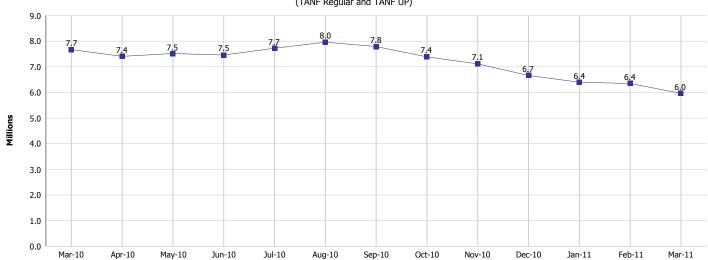
**Run Date**: Apr 26, 2011 Page 1 of 6



Reporting Month: March 2011 Location: Statewide

### **TEMPORARY ASSISTANCE FOR NEEDY FAMILIES (TANF)**

# **TANF Cash Assistance** (TANF Regular and TANF UP)



#### **TANF Cases and Recipients**

(TANF Regular and TANF UP) 120.0 109.0 106.7 104.4 104.4 103.8 106.1 102.8 99.4 100.0 92.3 89.3 88.0 82.9 80.0 60.0 39.6 40.0 31.0 20.0 0.0 Mar-10 Apr-10 May-10 Jun-10 Jul-10 Aug-10 Sep-10 Oct-10 Nov-10 Dec-10 Jan-11 Feb-11 Mar-11 - Cases Recipients

**Run Date**: Apr 26, 2011 Page 2 of 6

Reporting Month: March 2011 Location: Statewide

#### SUPPLEMENTAL NUTRITION ASSISTANCE PROGRAM (SNAP)

	March 2011	February 2011	March 2010	Annual Change
Total issuance	\$116,084,967	\$114,798,381	\$107,145,332	8.34%
Number of households receiving SNAP benefits	381,346	377,083	346,798	9.96%
Number of recipients	878,397	871,570	811,040	8.31%
Average issuance per household	\$304.41	\$304.44	\$308.96	-1.47%
Average issuance per recipient	\$132.16	\$131.71	\$132.11	0.04%

#### **SNAP ERROR RATES**

	December 2010	November 2010	October 2010	Cumulative FFY 2010
FFY Cumulative Positive Error Rate	4.02%	3.87%	5.51%	2.48%
Monthly Positive Error Rate	4.30%	2.29%	5.51%	NA
FFY Cumulative Negative Error Rate	2.58%	1.56%	1.52%	2.69%
Monthly Negative Error Rate	4.55%	1.61%	1.52%	NA

#### Notes:

Reporting periods for SNAP Error Rates reflect the review period and Federal submission deadline. The month reported above is the month in which an action was taken included in the review sample.

Positive actions are those which produced an issuance of benefits to a household. Negative actions are those which closed or denied benefits to a household.

Error Rate data is reported by the state before the federal agency has accepted and finalized the results. This rate is subject to revision. Monthly numbers are taken from the end of the month totals. Error status of cases may be changed by either State or Federal Review process, which would cause a change that might not be reflected in the previous monthly numbers.

**₽DWH** 

**Run Date**: Apr 26, 2011 Page 3 of 6

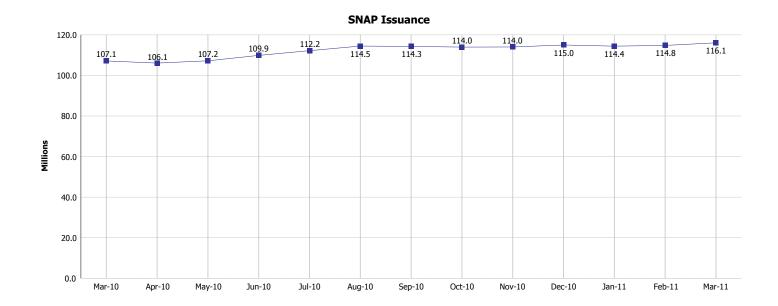


# **DIVISION OF FAMILY RESOURCES**

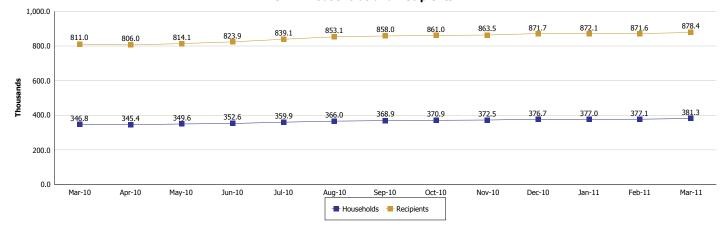
### **Monthly Management Report**

Reporting Month: March 2011 Location: Statewide

### SUPPLEMENTAL NUTRITION ASSISTANCE PROGRAM (SNAP)



#### **SNAP Households and Recipients**





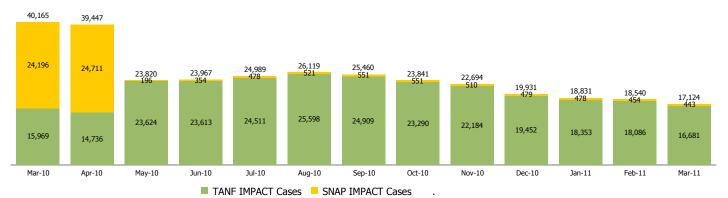
Reporting Month: March 2011 Location: Statewide

### **INDIANA MANPOWER PLACEMENT AND COMPREHENSIVE TRAINING (IMPACT)**

	March 2011	February 2011	March 2010	Annual Change
Number of IMPACT cases	17,124	18,540	40,165	-57.37%
Number of TANF IMPACT Cases	16,681	18,086	15,969	4.46%
Number of SNAP IMPACT Cases	443	454	24,196	-98.17%
Total number of adults employed	1,099	823	3,525	-68.82%
Number of TANF IMPACT adults employed	1,026	762	1,227	-16.38%
Number of SNAP IMPACT adults employed	73	61	2,298	-96.82%
Total number of adults ineligible due to employment	1,480	1,355	786	88.30%
Number of TANF adults ineligible due to employment	74	64	102	-27.45%
Number of SNAP adults ineligible due to employment	1,406	1,291	684	105.56%

#### **IMPACT Caseloads**

(SNAP, TANF, Total Caseload)



### Notes:

The methodology used for counting the number of TANF IMPACT cases changed in June 2010 to show all individuals referred to IMPACT for services.

Beginning with May 2010 the SNAP IMPACT program became a voluntary program. This change resulted in a substantial reduction in the number of IMPACT cases.

**Run Date**: Apr 26, 2011 Page 5 of 6



Reporting Month: March 2011 Location: Statewide

# **CHILD CARE**

	March 2011	February 2011	March 2010	Annual Change
Total Subsidized Child Care Payments	\$11,423,054	\$11,088,534	\$12,904,004	-11.48%
Total Number of CCDF Children	31,350	31,577	36,196	-13.39%
Total Number of licensed Child Care Homes	3,005	3,014	3,025	-0.66%
Licensed Capacity of Child Care Homes	37,452	37,686	37,758	-0.81%
Total Number of Licensed CC Centers	608	594	591	2.88%
Licensed Capacity of CC Centers	65,493	63,694	63,067	3.85%
Total Number of Registered Ministries (Capacity not Regulated)	737	735	716	2.93%

**Run Date**: Apr 26, 2011 Page 6 of 6

