

### **MONTHLY MANAGEMENT REPORT**

Division of Family Resources

<u>June 2008</u>

### June 2008

**State of Indiana**Mitchell E. Daniels, Jr.
Governor

Family and Social Services
Administration

E. Mitchell Roob Jr. Secretary

**Division of Family Resources** 

Zach Main Director

For question or to obtain a hard copy of this report contact: DFRReportsandStatistics@fssa.IN.gov





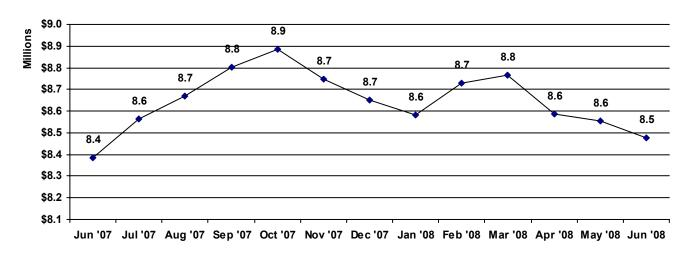
TEMPORARY ASSISTANCE FOR NEEDY FAMILIES (TANF)  Source: FSSA Reports _Statistic			_Statistics, ICES	
TANF - REGULAR	June 2008	May 2008	June 2007	Annual Change
Number of families receiving TANF grants	35,744	36,153	38,661	-7.55%
Total number of grant recipients	94,379	95,488	103,618	-8.92%
Number of adult grant recipients	28,458	28,832	31,321	-9.14%
Number of child grant recipients	65,921	66,656	72,297	-8.82%
Total payments	\$7,396,642	\$7,474,454	\$7,904,857	-6.43%
Average payment per case	\$206.93	\$206.75	\$204.47	1.21%
Average payment per person	\$78.37	\$78.28	\$76.29	2.73%
Number of TANF cases with benefits reduced to zero	3,715	3,748	4,553	-18.41%
Number of TANF recipients with benefits reduced to zero	10,748	10,861	13,455	-20.12%
Number of adult recipients	3,540	3,571	4,482	-21.02%
Number of child recipients	7,208	7,290	8,973	-19.67%
TANF - UNEMPLOYED PARENT				
Number of families receiving TANF-UP grants	3,927	3,926	1,752	124.14%
Number of recipients receiving TANF-UP grants	15,800	15,786	7,566	108.83%
Number of adult grant recipients	7,048	7,054	3,503	101.20%
Number of child grant recipients	8,752	8,732	4,063	115.41%
Total payments	\$1,081,716	\$1,078,638	\$478,862	125.89%
Average payment per case	\$275.46	\$274.74	\$273.32	0.78%
Average payment per person	\$68.46	\$68.33	\$63.29	8.17%
Number of TANF-UP cases with benefits reduced to zero	444	425	358	24.02%
Number of TANF-UP recipients with benefits reduced to zero	1,816	1,758	1,574	15.37%
Number of adult recipients	849	821	714	18.91%
Number of child recipients	967	937	860	12.44%

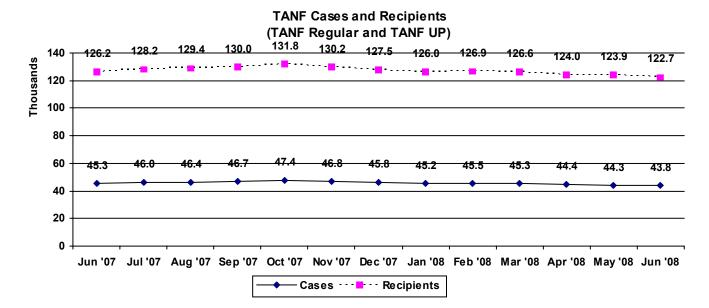


TEMPORARY ASSISTANCE FOR NEEDY FAMILIES (TANF)

Source: FSSA Reports \_Statistics, ICES

### TANF Regular And TANF UP Cash Assistance







FOOD STAMPS Source: FSSA Reports _Statistics, ICE			_Statistics, ICES	
	June 2008	May 2008	June 2007	Annual % Change
Total stamps issued	\$68,857,365	\$62,748,307	\$56,980,475	20.84%
Number of households receiving stamps	273,876	263,188	253,443	8.06%
Number of recipients	639,470	611,239	586,156	9.10%
Average stamps per household	\$251.42	\$238.42	\$224.83	11.83%
Average stamps per recipient	\$107.68	\$102.66	\$97.21	10.77%

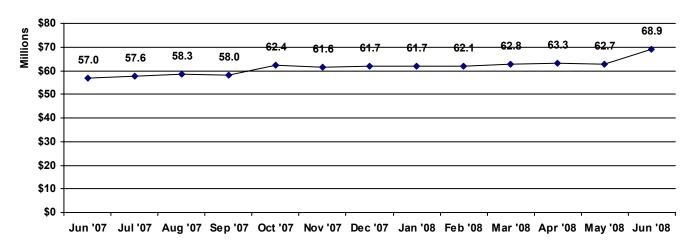
OOD STAMPS ERROR RATES		5	Source: FSSA Reports	Statistics, ICES
	March 2008	February 2008	January 2008	Cumulative FFY 2007
FFY Cumulative Positive Error Rate	5.57%	6.03%	5.77%	6.84%
Monthly Positive Error Rate	3.33%	7.13%	4.11%	NA
FFY Cumulative Negative Error Rate	11.19%	10.24%	9.40%	5.78%
Monthly Negative Error Rate	16.42%	14.06%	14.06%	NA

Error Rate data is reported by the state before the federal agency has accepted and finalized the results. This rate is subject to revision. Monthly numbers are taken from the end of the month totals. Error status of cases may be changed by either State or Federal Review process, which would cause a change that might not be reflected in the previous monthly numbers.

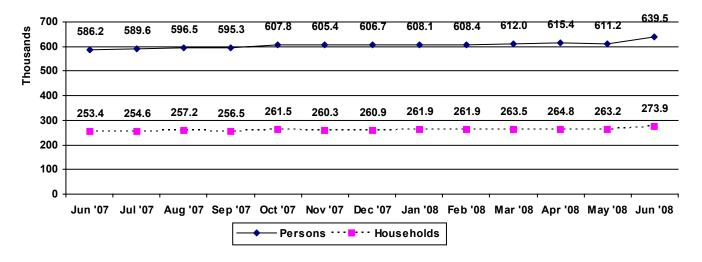


FOOD STAMPS Source: FSSA Reports \_Statistics, ICES

### Food Stamps Issued



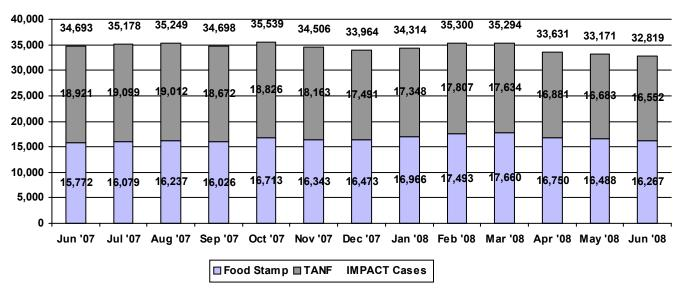
### Food Stamps Households and Recipients





<b>МРАСТ</b>	Source: FSSA Reports	s _Statistics; FSSA Da	ta Warehouse Project	(Employed data)
	June 2008	May 2008	June 2007	Annual % Change
Number of IMPACT cases (See IMPACT note)	32,819	33,171	34,693	-5.40%
Number of TANF IMPACT Cases	16,552	16,683	18,921	-12.52%
Number of Food Stamp Cases	16,267	16,488	15,772	3.14%
Total number of adults employed	1,223	3,137	1,422	-13.99%
Number of TANF IMPACT adults employed	423	1,319	558	-24.19%
Number of Food Stamp adults employed	800	1,818	864	-7.41%
Total number of adults ineligible due to employment	932	1,019	1,073	-13.14%
Number of TANF adults	176	218	225	-21.78%
Number of Food Stamp adults	756	801	848	-10.85%

### **IMPACT Caseloads**



Prior to October 2003, IMPACT caseloads did not include Employed or Sanction clients. Beginning October 2003, ICES programming changes allowed the capturing of this data. April 2007 there was a change in the data collection procedure causing the employed numbers to be low for that month.



HILD CARE Source: DFR Child Development, CCDF-Proc			t, CCDF-Prodnew	
	June 2008	May 2008	June 2007	Annual % Change
Total Subsidized Child Care Payments	\$12,549,810	\$12,925,557	\$11,545,229	8.70%
Number of CCDF Children	35,813	36,166	35,282	1.51%
Number of Licensed Child Care Homes	3,067	3,052	2,992	2.51%
Licensed Capacity of Child Care Homes	37,773	37,613	36,642	3.09%
Number of Licensed Child Care Centers	598	599	606	-1.32%
Licensed Capacity of Child Care Centers	61,554	60,949	61,308	0.40%
Number of Registered Ministries (Capacity not regulated)	668	674	645	3.57%



**June 2008** 

State of Indiana Family and Social Services Administration

### Monthly Management Report Definitions of Elements

### **TANF**

The Temporary Assistance for Needy Families (TANF) Program provides cash payments to eligible families with children.

### TANF Regular Number of Families

Total number of households or family units participating in TANF- Regular and TANF-I (Incapacitated Parent). It does not include TANF - UP (Unemployed Parent).

### Recipient

A person receiving TANF benefits. There may be more than one recipient in a TANF case.

"Adult" recipient is a person 21 years or older or a person 18 or over with at least one child.

"Child" recipient is an unmarried person under 18 deprived of parental support and living with a specified relative.

### **Payments**

Total cash assistance dollars paid to TANF recipients during the month.

### Average payment per Case

Total TANF payments divided by the number of TANF cases receiving a grant. A "case" is a household or family unit participating in TANF- Regular and TANF-I (Incapacitated Parent). It does not include TANF - UP (Unemployed Parent).

### Average payment per Recipient

Total TANF payments divided by the number of TANF recipients receiving a grant.

### Cases with benefits reduced to zero

TANF families whose cash assistance has been reduced to zero due to income or penalty.

### **TANF UP (Unemployed Parent Program)**

### **Number of Families**

Total number of households or family units participating in TANF UP.

### Recipient

A person receiving TANF benefits. There may be more than one recipient in a TANF case.

"Adult" recipient is a person 21 years or older or a person 18 or over with at least one child.

"Child" recipient is an unmarried person under 18 deprived of parental support and living with a specified relative.

### **Payments**

Total cash assistance dollars paid to TANF recipients during the month.

### Average payment per Case

Total TANF payments divided by the number of TANF cases receiving a grant. A "case" is a household or family unit participating in TANF UP.

### Average payment per Recipient

Total TANF payments divided by the number of TANF recipients receiving a grant.

### Cases with benefits reduced to zero

TANF families whose cash assistance has been reduced to zero due to income or penalty.



State of Indiana Family and Social Services Administration

### Monthly Management Report Definitions of Elements

### Food Stamps (FS)

Indiana's Food Stamp Program helps eligible low income families supplement their food purchasing dollars with food stamp coupons.

### **Total Stamps Issued**

Dollar value of total food stamps issued during the month.

### Total Households

The number of households participating in the FS program.

### **Total Persons**

The number of persons participating in the FS program.

### Average Stamps per Household

The total value of food stamps divided by the number of households.

### Average Stamps per Person

The total value of food stamps divided by the total number of recipients.

### Positive Error Rate

Dollars paid in error divided by total dollars.

### **Negative Error Rate**

Number of erroneously closed or denied cases divided by total number of cases in sample.

### Unregre ssed

Error rate reported by the state before the federal agency has accepted and finalized the results. This rate is subject to revision.

### **Employment and Training**

IMPACT assists TANF/Food Stamp families to become self-sufficient by helping to provide education, training, and job opportunities and overcoming personal barriers to employment.

### Total IMPACT Cases

The total number of active cases with IMPACT activities during the month.

### **IMPACT-TANF**

The number of active TANF cases with IMPACT activities during the month.

### **IMPACT-Food Stamp**

The number of active Food Stamp cases with IMPACT activities during the month.

### **Total Adults Employed**

The total number of IMPACT adults employed during the month.

### **TANF Adults Employed**

The total number of TANF-IMPACT participants that were reported employed during the month.

### Food Stamp Adults Employed

The total number of FS-IMPACT participants that were reported employed during the month.

### Total Adults ineligible due to employment

The total number of IMPACT adults cases closed during the month because of income from employment.



State of Indiana
Family and Social Services Administration

### Monthly Management Report Definitions of Elements

### **Child Care**

Indiana's child care program provides child caring services reimbursement to eligible families participating in IMPACT, transitioning out of the TANF program, or are low income families at risk of becoming eligible for TANF.

### **Total Subsidized Child Care Payments**

The total value of Child Care Development Fund (CCDF) Child Care Voucher Payments and CCDF Child Care Contract Payments. **Licensed Capacity of Child Care Homes** The number and licensed capacity of licensed day care homes.

**Licensed Capacity of Child Care Centers** 

The number and licensed capacity of licensed day care centers.

### **Registered Ministries**

The number of registered ministries with child caring facilities. The capacity of registered ministries is not regulated.



State of Indiana Family and Social Services Administration

### Monthly Management Report Definitions of Elements

### **Data Source Systems**

**CCDF - Prodnew** 

State and contractor developed database collecting child care services data.

**FSSA Data Warehouse** 

A data coordinating entity established to

prepare federal TANF reports.

**ICES** 

Indiana Client Eligibility System is a federally certified online, integrated, eligibility system that supports the administration of TANF, Food Stamps, IMPACT, and Medicaid Eligibility.