

**MONTHLY MANAGEMENT REPORT** Division of Family Resources February 2009

# February 2009

**State of Indiana** Mitchell E. Daniels, Jr. Governor

Family and Social Services Administration

> Anne Murphy Secretary

**Division of Family Resources** 

Cathy Boggs Director

For question or to obtain a hard copy of this report contact: DFRReportsandStatistics@fssa.IN.gov





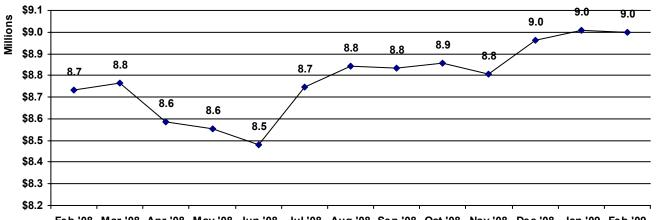
TEMPORARY ASSISTANCE FOR NEEDY FAMILIES (TANF) Source: FSSA Reports _Statistic			S_Statistics, ICES	
TANF - REGULAR	February 2009	January 2009	February 2008	Annual Change
Number of families receiving TANF grants	35,735	35,710	37,526	-4.77%
Total number of grant recipients	93,663	93,727	99,288	-5.67%
Number of adult grant recipients	28,388	28,315	30,064	-5.57%
Number of child grant recipients	65,275	65,412	69,224	-5.70%
Total payments	\$7,570,726	\$7,626,882	\$7,776,727	-2.65%
Average payment per case	\$211.86	\$213.58	\$207.24	2.23%
Average payment per person	\$80.83	\$81.37	\$78.32	3.20%
Number of TANF cases with benefits reduced to zero	3,396	3,606	4,126	-17.69%
Number of TANF recipients with benefits reduced to zero	9,772	10,396	12,057	-18.95%
Number of adult recipients	3,229	3,429	3,982	-18.91%
Number of child recipients	6,543	6,967	8,075	-18.97%
TANF - UNEMPLOYED PARENT				
Number of families receiving TANF-UP grants	5,066	4,774	3,435	47.48%
Number of recipients receiving TANF-UP grants	20,369	19,262	13,973	45.77%
Number of adult grant recipients	9,269	8,704	6,263	48.00%
Number of child grant recipients	11,100	10,558	7,710	43.97%
Total payments	\$1,429,491	\$1,381,806	\$954,115	49.82%
Average payment per case	\$282.17	\$289.44	\$277.76	1.59%
Average payment per person	\$70.18	\$71.74	\$68.28	2.78%
Number of TANF-UP cases with benefits reduced to zero	461	476	380	21.32%
Number of TANF-UP recipients with benefits reduced to zero	1,917	1,974	1,596	20.11%
Number of adult recipients	880	909	734	19.89%
Number of child recipients	1,037	1,065	862	20.30%



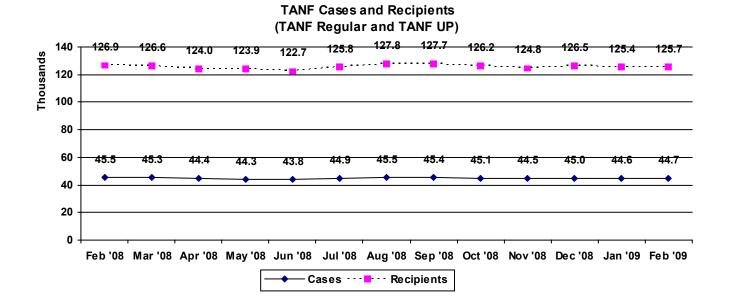
### TEMPORARY ASSISTANCE FOR NEEDY FAMILIES (TANF)

Source: FSSA Reports Statistics, ICES





Feb '08 Mar '08 Apr '08 May '08 Jun '08 Jul '08 Aug '08 Sep '08 Oct '08 Nov '08 Dec '08 Jan '09 Feb '09





D STAMPS			Source: FSSA Report	s Statistics, ICES
	February 2009	January 2009	February 2008	Annual % Change
Total stamps issued	\$78,453,082	\$78,532,974	\$62,056,828	26.42%
Number of households receiving stamps	290,033	289,304	261,927	10.73%
Number of recipients	679,420	675,871	608,404	11.67%
Average stamps per household	\$270.50	\$271.45	\$236.92	14.17%
Average stamps per recipient	\$115.47	\$116.20	\$102.00	13.21%

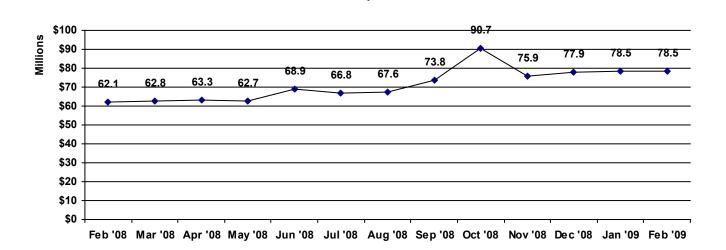
FOOD STAMPS ERROR RATES			Source: FSSA Reports	Substitution Statistics, ICES
	November 2008	October 2008	September 2008	Cumulative FFY 2008
FFY Cumulative Positive Error Rate	9.75%	6.36%	7.24%	7.24%
Monthly Positive Error Rate	13.33%	6.36%	14.51%	NA
FFY Cumulative Negative Error Rate	19.69%	15.71%	12.18%	12.18%
Monthly Negative Error Rate	17.54%	15.71%	14.47%	NA

Error Rate data is reported by the state before the federal agency has accepted and finalized the results. This rate is subject to revision. Monthly numbers are taken from the end of the month totals. Error status of cases may be changed by either State or Federal Review process, which would cause a change that might not be reflected in the previous monthly numbers.

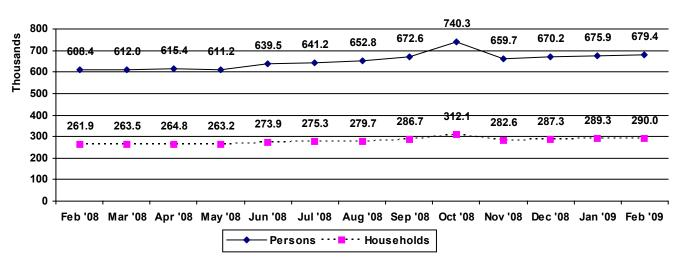


FOOD STAMPS

Source: FSSA Reports Statistics, ICES



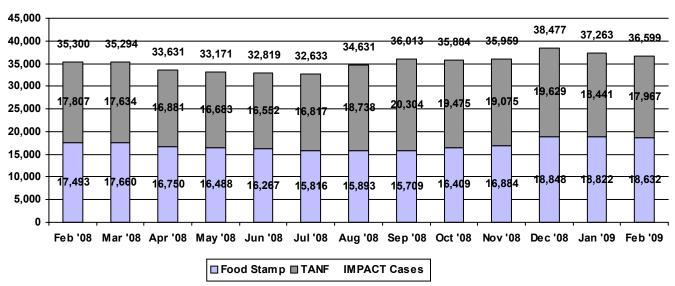
Food Stamps Issued



### Food Stamps Households and Recipients



IMPACT	Source: FSSA Repor	ts Statistics; FSSA Da	ata Warehouse Projec	t (Employed data)
	February 2009	January 2009	February 2008	Annual % Change
Number of IMPACT cases (See IMPACT note)	36,599	37,263	35,300	3.68%
Number of TANF IMPACT Cases	17,967	18,441	17,807	0.90%
Number of Food Stamp Cases	18,632	18,822	17,493	6.51%
Total number of adults employed	2,175	2,122	3,005	-27.62%
Number of TANF IMPACT adults employed	832	831	1,237	-32.74%
Number of Food Stamp adults employed	1,343	1,291	1,768	-24.04%
Total number of adults ineligible due to employment	666	771	791	-15.80%
Number of TANF adults	129	145	203	-36.45%
Number of Food Stamp adults	537	626	588	-8.67%



### IMPACT Caseloads

Prior to October 2003, IMPACT caseloads did not include Employed or Sanction clients. Beginning October 2003, ICES programming changes allowed the capturing of this data. April 2007 there was a change in the data collection procedure causing the employed numbers to be low for that month.



LD CARE	Source: DFR Child Development, CCDF-Prodne			t, CCDF-Prodnew
	February 2009	January 2009	February 2008	Annual % Change
Total Subsidized Child Care Payments	\$12,080,957	\$11,290,918	\$12,184,239	-0.85%
Number of CCDF Children	35,041	34,600	35,725	-1.91%
Number of Licensed Child Care Homes	3,040	3,042	3,048	-0.26%
Licensed Capacity of Child Care Homes	37,586	37,534	37,445	0.38%
Number of Licensed Child Care Centers	603	605	604	-0.17%
Licensed Capacity of Child Care Centers	62,467	62,476	61,500	1.57%
Number of Registered Ministries (Capacity not regulated)	698	702	662	5.44%



# February 2009

State of Indiana Family and Social Services Administration

# Monthly Management Report Definitions of Elements

# TANF

The Temporary Assistance for Needy Families (TANF) Program provides cash payments to eligible families with children.

# **TANF Regular**

### Number of Families

Total number of households or family units participating in TANF- Regular and TANF-I (Incapacitated Parent). It does not include TANF - UP (Unemployed Parent).

### Recipient

A person receiving TANF benefits. There may be more than one recipient in a TANF case.

"Adult" recipient is a person 21 years or older or a person 18 or over with at least one child.

**"Child"** recipient is an unmarried person under 18 deprived of parental support and living with a specified relative.

### Payments

Total cash assistance dollars paid to TANF recipients during the month.

### Average payment per Case

Total TANF payments divided by the number of TANF cases receiving a grant. A "case" is a household or family unit participating in TANF- Regular and TANF-I (Incapacitated Parent). It does not include TANF - UP (Unemployed Parent).

# Average payment per Recipient

Total TANF payments divided by the number of TANF recipients receiving a grant.

### Cases with benefits reduced to zero

TANF families whose cash assistance has been reduced to zero due to income or penalty.

# TANF UP (Unemployed Parent Program)

### **Number of Families**

Total number of households or family units participating in TANF UP.

### Recipient

A person receiving TANF benefits. There may be more than one recipient in a TANF case.

"Adult" recipient is a person 21 years or older or a person 18 or over with at least one child.

**"Child"** recipient is an unmarried person under 18 deprived of parental support and living with a specified relative.

# Payments

Total cash assistance dollars paid to TANF recipients during the month.

### Average payment per Case

Total TANF payments divided by the number of TANF cases receiving a grant. A "case" is a household or family unit participating in TANF UP.

Average payment per Recipient

Total TANF payments divided by the number of TANF recipients receiving a grant.

# Cases with benefits reduced to zero

TANF families whose cash assistance has been reduced to zero due to income or penalty.



State of Indiana Family and Social Services Administration

# Monthly Management Report Definitions of Elements

# Food Stamps (FS)

Indiana's Food Stamp Program helps eligible low income families supplement their food purchasing dollars with food stamp coupons.

### **Total Stamps Issued**

Dollar value of total food stamps issued during the month.

### Total Households

The number of households participating in the FS program.

# Total Persons

The number of persons participating in the FS program.

### Average Stamps per Household

The total value of food stamps divided by the number of households.

### Average Stamps per Person

The total value of food stamps divided by the total number of recipients.

### Positive Error Rate

Dollars paid in error divided by total dollars. **Negative Error Rate** 

Number of erroneously closed or denied cases divided by total number of cases in sample.

### Unregre ssed

Error rate reported by the state before the federal agency has accepted and finalized the results. This rate is subject to revision.

# **Employment and Training**

IMPACT assists TANF/Food Stamp families to become self-sufficient by helping to provide education, training, and job opportunities and overcoming personal barriers to employment.

### Total IMPACT Cases

The total number of active cases with IMPACT activities during the month. **IMPACT-TANF** 

The number of active TANF cases with IMPACT activities during the month.

### IMPACT-Food Stamp

The number of active Food Stamp cases with IMPACT activities during the month.

**Total Adults Employed** The total number of IMPACT adults employed during the month.

### **TANF Adults Employed**

The total number of TANF-IMPACT participants that were reported employed during the month.

# Food Stamp Adults Employed

The total number of FS-IMPACT participants that were reported employed during the month.

# Total Adults ineligible due to employment

The total number of IMPACT adults cases closed during the month because of income from employment.



State of Indiana Family and Social Services Administration

# Monthly Management Report Definitions of Elements

# **Child Care**

Indiana's child care program provides child caring services reimbursement to eligible families participating in IMPACT, transitioning out of the TANF program, or are low income families at risk of becoming eligible for TANF.

# Total Subsidized Child Care Payments

The total value of Child Care Development Fund (CCDF) Child Care Voucher Payments and CCDF Child Care Contract Payments. **Licensed Capacity of Child Care Homes** The number and licensed capacity of licensed day care homes. **Licensed Capacity of Child Care Centers** The number and licensed capacity of licensed day care centers.

# Registered Ministries

The number of registered ministries with child caring facilities. The capacity of registered ministries is not regulated.



State of Indiana Family and Social Services Administration

# Monthly Management Report Definitions of Elements

# **Data Source Systems**

### CCDF – Prodnew

State and contractor developed database collecting child care services data. **FSSA Data Warehouse** A data coordinating entity established to

prepare federal TANF reports. **ICES** 

Indiana Client Eligibility System is a federally certified online, integrated, eligibility system that supports the administration of TANF, Food Stamps, IMPACT, and Medicaid Eligibility.