

MONTHLY MANAGEMENT REPORT Division of Family Resources May 2009

May 2009

State of Indiana Mitchell E. Daniels, Jr. Governor

Family and Social Services Administration

> Anne Murphy Secretary

Division of Family Resources

Cathy Boggs Director

For question or to obtain a hard copy of this report contact: DFRReportsandStatistics@fssa.IN.gov





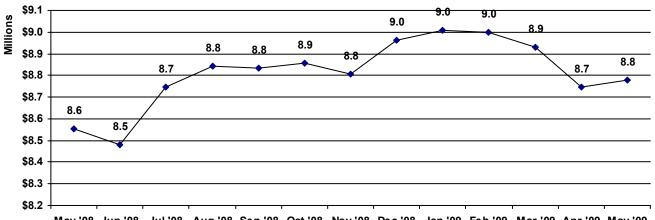
TEMPORARY ASSISTANCE FOR NEEDY FAMILIES (TANF)			Source: FSSA Reports	S_Statistics, ICES
TANF - REGULAR	May 2009	April 2009	May 2008	Annual Change
Number of families receiving TANF grants	34,490	34,464	36,153	-4.60%
Total number of grant recipients	89,910	90,044	95,488	-5.84%
Number of adult grant recipients	27,216	27,244	28,832	-5.60%
Number of child grant recipients	62,694	62,800	66,656	-5.94%
Total payments	\$7,310,111	\$7,278,049	\$7,474,454	-2.20%
Average payment per case	\$211.95	\$211.18	\$206.75	2.52%
Average payment per person	\$81.30	\$80.83	\$78.28	3.87%
Number of TANF cases with benefits reduced to zero	2,950	3,127	3,748	-21.29%
Number of TANF recipients with benefits reduced to zero	8,541	9,049	10,861	-21.36%
Number of adult recipients	2,776	2,960	3,571	-22.26%
Number of child recipients	5,765	6,089	7,290	-20.92%
TANF - UNEMPLOYED PARENT				
Number of families receiving TANF-UP grants	5,132	5,158	3,926	30.72%
Number of recipients receiving TANF-UP grants	20,800	20,874	15,786	31.76%
Number of adult grant recipients	9,453	9,483	7,054	34.01%
Number of child grant recipients	11,347	11,391	8,732	29.95%
Total payments	\$1,466,369	\$1,467,432	\$1,078,638	35.95%
Average payment per case	\$285.73	\$284.50	\$274.74	4.00%
Average payment per person	\$70.50	\$70.30	\$68.33	3.18%
Number of TANF-UP cases with benefits reduced to zero	452	459	425	6.35%
Number of TANF-UP recipients with benefits reduced to zero	1,883	1,911	1,758	7.11%
Number of adult recipients	859	870	821	4.63%
Number of child recipients	1,024	1,041	937	9.28%



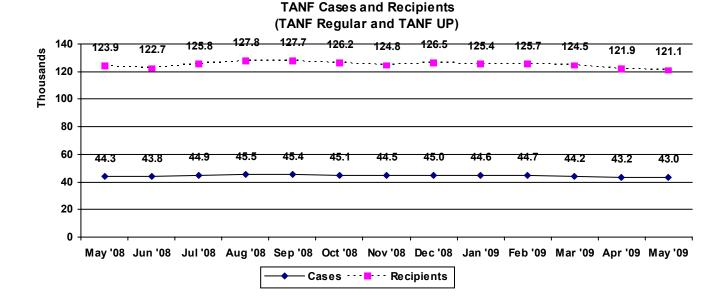
TEMPORARY ASSISTANCE FOR NEEDY FAMILIES (TANF)

Source: FSSA Reports Statistics, ICES





May '08 Jun '08 Jul '08 Aug '08 Sep '08 Oct '08 Nov '08 Dec '08 Jan '09 Feb '09 Mar '09 Apr '09 May '09





OD STAMPS		;	Source: FSSA Reports	s Statistics, ICES
	May 2009	April 2009	May 2008	Annual % Change
Total stamps issued	\$96,326,761	\$94,013,823	\$62,748,307	53.51%
Number of households receiving stamps	301,829	296,784	263,188	14.68%
Number of recipients	708,942	695,135	611,239	15.98%
Average stamps per household	\$319.14	\$316.78	\$238.42	33.86%
Average stamps per recipient	\$135.87	\$135.25	\$102.66	32.36%

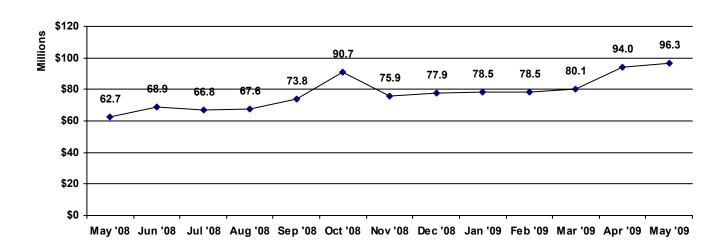
FOOD STAMPS ERROR RATES			Source: FSSA Reports	S_Statistics, ICES
	February 2009	January 2009	December 2008	Cumulative FFY 2008
FFY Cumulative Positive Error Rate	9.25%	9.40%	9.20%	7.24%
Monthly Positive Error Rate	8.65%	9.76%	8.12%	NA
FFY Cumulative Negative Error Rate	16.53%	18.12%	20.30%	12.18%
Monthly Negative Error Rate	10.98%	13.33%	21.43%	NA

Error Rate data is reported by the state before the federal agency has accepted and finalized the results. This rate is subject to revision. Monthly numbers are taken from the end of the month totals. Error status of cases may be changed by either State or Federal Review process, which would cause a change that might not be reflected in the previous monthly numbers.

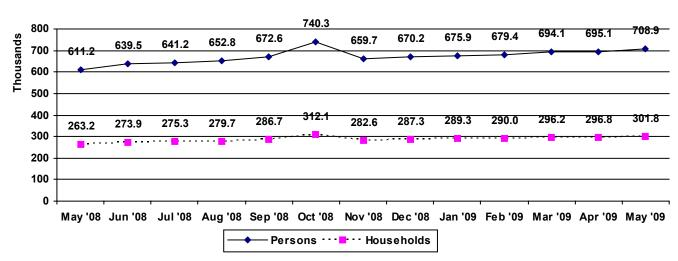


FOOD STAMPS

Source: FSSA Reports Statistics, ICES



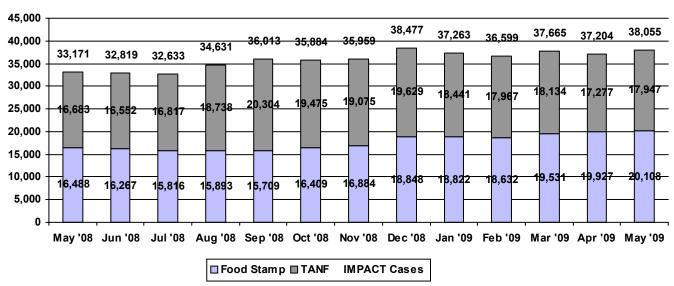
Food Stamps Issued



Food Stamps Households and Recipients



ІМРАСТ	Source: FSSA Report	ts Statistics; FSSA Da	ata Warehouse Projec	t (Employed data)
	May 2009	April 2009	May 2008	Annual % Change
Number of IMPACT cases (See IMPACT note)	38,055	37,204	33,171	14.72%
Number of TANF IMPACT Cases	17,947	17,277	16,683	7.58%
Number of Food Stamp Cases	20,108	19,927	16,488	21.96%
Total number of adults employed	3,017	3,131	3,137	-3.83%
Number of TANF IMPACT adults employed	1,169	1,239	1,319	-11.37%
Number of Food Stamp adults employed	1,848	1,892	1,818	1.65%
Total number of adults ineligible due to employment	696	1,075	1,019	-31.70%
Number of TANF adults	90	134	218	-58.72%
Number of Food Stamp adults	606	941	801	-24.34%



IMPACT Caseloads

Prior to October 2003, IMPACT caseloads did not include Employed or Sanction clients. Beginning October 2003, ICES programming changes allowed the capturing of this data. April 2007 there was a change in the data collection procedure causing the employed numbers to be low for that month.



ILD CARE	Source: DFR Child Development, CCDF-Produe			nt, CCDF-Prodnew
	May 2009	April 2009	May 2008	Annual % Change
Total Subsidized Child Care Payments	\$12,796,729	\$12,751,188	\$12,925,557	-1.00%
Number of CCDF Children	35,461	35,792	36,166	-1.95%
Number of Licensed Child Care Homes	3,041	3,033	3,052	-0.36%
Licensed Capacity of Child Care Homes	37,661	37,541	37,613	0.13%
Number of Licensed Child Care Centers	596	600	599	-0.50%
Licensed Capacity of Child Care Centers	62,273	62,556	60,949	2.17%
Number of Registered Ministries (Capacity not regulated)	700	695	674	3.86%



May 2009

State of Indiana Family and Social Services Administration

Monthly Management Report Definitions of Elements

TANF

The Temporary Assistance for Needy Families (TANF) Program provides cash payments to eligible families with children.

TANF Regular

Number of Families

Total number of households or family units participating in TANF- Regular and TANF-I (Incapacitated Parent). It does not include TANF - UP (Unemployed Parent).

Recipient

A person receiving TANF benefits. There may be more than one recipient in a TANF case.

"Adult" recipient is a person 21 years or older or a person 18 or over with at least one child.

"Child" recipient is an unmarried person under 18 deprived of parental support and living with a specified relative.

Payments

Total cash assistance dollars paid to TANF recipients during the month.

Average payment per Case

Total TANF payments divided by the number of TANF cases receiving a grant. A "case" is a household or family unit participating in TANF- Regular and TANF-I (Incapacitated Parent). It does not include TANF - UP (Unemployed Parent).

Average payment per Recipient

Total TANF payments divided by the number of TANF recipients receiving a grant.

Cases with benefits reduced to zero

TANF families whose cash assistance has been reduced to zero due to income or penalty.

TANF UP (Unemployed Parent Program)

Number of Families

Total number of households or family units participating in TANF UP.

Recipient

A person receiving TANF benefits. There may be more than one recipient in a TANF case.

"Adult" recipient is a person 21 years or older or a person 18 or over with at least one child.

"Child" recipient is an unmarried person under 18 deprived of parental support and living with a specified relative.

Payments

Total cash assistance dollars paid to TANF recipients during the month.

Average payment per Case

Total TANF payments divided by the number of TANF cases receiving a grant. A "case" is a household or family unit participating in TANF UP.

Average payment per Recipient

Total TANF payments divided by the number of TANF recipients receiving a grant.

Cases with benefits reduced to zero

TANF families whose cash assistance has been reduced to zero due to income or penalty.



State of Indiana Family and Social Services Administration

Monthly Management Report Definitions of Elements

Food Stamps (FS)

Indiana's Food Stamp Program helps eligible low income families supplement their food purchasing dollars with food stamp coupons.

Total Stamps Issued

Dollar value of total food stamps issued during the month.

Total Households

The number of households participating in the FS program.

Total Persons

The number of persons participating in the FS program.

Average Stamps per Household

The total value of food stamps divided by the number of households.

Average Stamps per Person

The total value of food stamps divided by the total number of recipients.

Positive Error Rate

Dollars paid in error divided by total dollars. **Negative Error Rate**

Number of erroneously closed or denied cases divided by total number of cases in sample.

Unregre ssed

Error rate reported by the state before the federal agency has accepted and finalized the results. This rate is subject to revision.

Employment and Training

IMPACT assists TANF/Food Stamp families to become self-sufficient by helping to provide education, training, and job opportunities and overcoming personal barriers to employment.

Total IMPACT Cases

The total number of active cases with IMPACT activities during the month. **IMPACT-TANF**

The number of active TANF cases with IMPACT activities during the month.

IMPACT-Food Stamp

The number of active Food Stamp cases with IMPACT activities during the month.

Total Adults Employed The total number of IMPACT adults employed during the month.

TANF Adults Employed

The total number of TANF-IMPACT participants that were reported employed during the month.

Food Stamp Adults Employed

The total number of FS-IMPACT participants that were reported employed during the month.

Total Adults ineligible due to employment

The total number of IMPACT adults cases closed during the month because of income from employment.



State of Indiana Family and Social Services Administration

Monthly Management Report Definitions of Elements

Child Care

Indiana's child care program provides child caring services reimbursement to eligible families participating in IMPACT, transitioning out of the TANF program, or are low income families at risk of becoming eligible for TANF.

Total Subsidized Child Care Payments

The total value of Child Care Development Fund (CCDF) Child Care Voucher Payments and CCDF Child Care Contract Payments. Licensed Capacity of Child Care Homes The number and licensed capacity of licensed day care homes. Licensed Capacity of Child Care Centers The number and licensed capacity of

licensed day care centers. **Registered Ministries**

The number of registered ministries with child caring facilities. The capacity of registered ministries is not regulated.



State of Indiana Family and Social Services Administration

Monthly Management Report Definitions of Elements

Data Source Systems

CCDF – Prodnew

State and contractor developed database collecting child care services data. **FSSA Data Warehouse** A data coordinating entity established to

prepare federal TANF reports. **ICES**

Indiana Client Eligibility System is a federally certified online, integrated, eligibility system that supports the administration of TANF, Food Stamps, IMPACT, and Medicaid Eligibility.