

MONTHLY MANAGEMENT REPORT

Division of Family Resources February 2007

February 2007

State of Indiana

Mitchell E. Daniels, Jr. Governor

Family and Social Services
Administration

E. Mitchell Roob Jr. Secretary

Division of Family Resources

Zach Main Director

For question or to obtain a hard copy of this report contact: DMRA@fssa.state.in.us





823

896

TEMPORARY ASSISTANCE FOR NEEDY FAMILIES (TANF) Source: FSSA Reports Statistics, ICES **Annual Change TANF - REGULAR** February 2007 January 2007 February 2006 Number of families receiving TANF grants 39,330 39,390 43,126 -8.80% Total number of grant recipients 105,269 105,686 116,031 -9.28% Number of adult grant recipients 31.858 31.944 35.364 -9.91% Number of child grant recipients 73,411 73,742 80,667 -9.00% Total payments \$8.022.795 \$7.998.188 \$8.886.351 -9.72% Average payment per case \$203.99 \$203.05 \$206.06 -1.00% Average payment per person \$76.21 \$75.68 \$76.59 -0.49% Number of TANF cases with benefits reduced to zero 4.630 4.800 4.759 -2.71% Number of TANF recipients with benefits reduced to zero 13,897 -2.03% 14,311 14,185 Number of adult recipients 4,751 -2.01% 4,580 4,674 Number of child recipients 9,317 9,560 9,511 -2.04% **TANF - UNEMPLOYED PARENT** Number of families receiving TANF-UP grants 1,887 2.247 -16.02% 1,806 Number of recipients receiving TANF-UP grants 8,124 7,815 9,770 -16.85% -16.00% 4,494 Number of adult grant recipients 3,775 3,612 Number of child grant recipients -17.57% 4,349 4.203 5.276 Total payments \$511,784 \$483,350 \$624,791 -18.09% Average payment per case \$271.22 \$267.64 \$278.06 -2.46% Average payment per person \$63.00 \$61.85 \$63.95 -1.49% Number of TANF-UP cases with benefits reduced to zero 338 361 354 -4.52% Number of TANF-UP recipients with benefits reduced to zero 1,499 1,617 1,580 -5.13% Number of adult recipients -4.11% 676 721 705

Number of child recipients

-5.94%

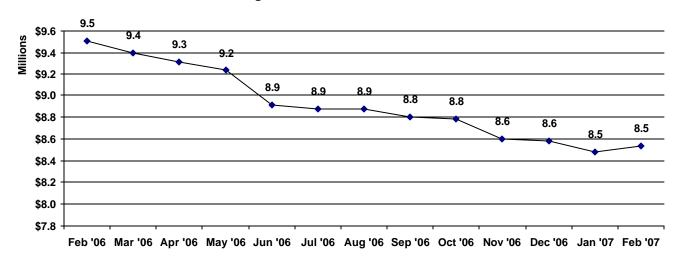
875



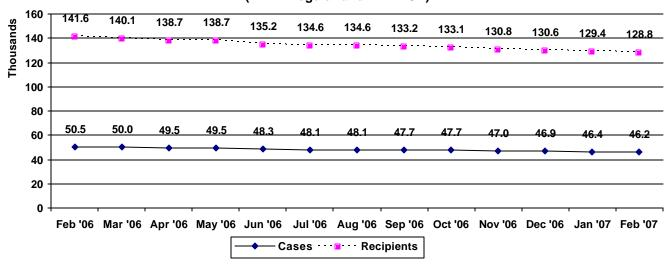
TEMPORARY ASSISTANCE FOR NEEDY FAMILIES (TANF)

Source: FSSA Reports Statistics, ICES

TANF Regular And TANF UP Cash Assistance



TANF Cases and Recipients (TANF Regular and TANF UP)





FOOD STAMPS		S	Source: FSSA Reports	Statistics, ICES
	February 2007	January 2007	February 2006	Annual % Change
Total stamps issued	\$55,390,858	\$56,117,886	\$54,126,094	2.34%
Number of households receiving stamps	252,223	255,106	249,411	1.13%
Number of recipients	583,210	589,303	573,728	1.65%
Average stamps per household	\$219.61	\$219.98	\$217.02	1.20%
Average stamps per recipient	\$94.98	\$95.23	\$94.34	0.67%

FOOD STAMPS ERROR RATES		5	Source: FSSA Reports	Statistics, ICES
	November 2006	October 2006	September 2006	Cumulative FFY 2006
FFY Cumulative Positive Error Rate	4.08%	4.17%	6.49%	6.49%
Monthly Positive Error Rate	3.98%	4.17%	3.39%	NA
FFY Cumulative Negative Error Rate	5.93%	4.69%	5.75%	5.75%
Monthly Negative Error Rate	7.04%	4.69%	5.88%	NA

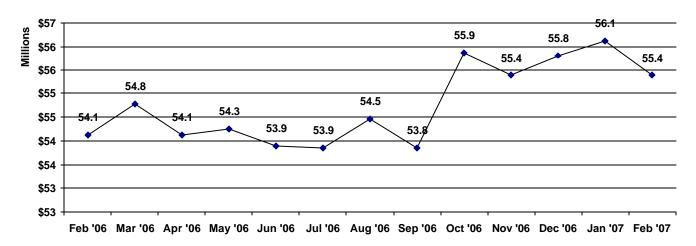
Error Rate data is reported by the state before the federal agency has accepted and finalized the results. This rate is subject to revision.

Monthly numbers are taken from the end of the month totals. Error status of cases may be changed by either State or Federal Review process, which would cause a change that might not be reflected in the previous monthly numbers.

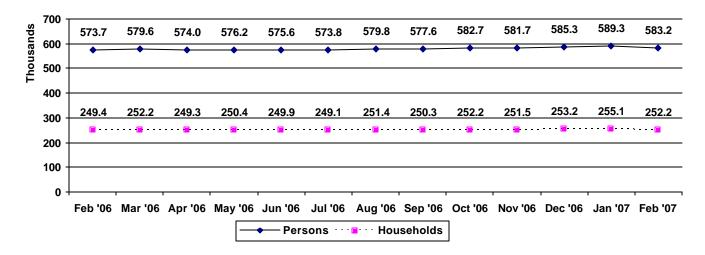


FOOD STAMPS Source: FSSA Reports Statistics, ICES

Food Stamps Issued



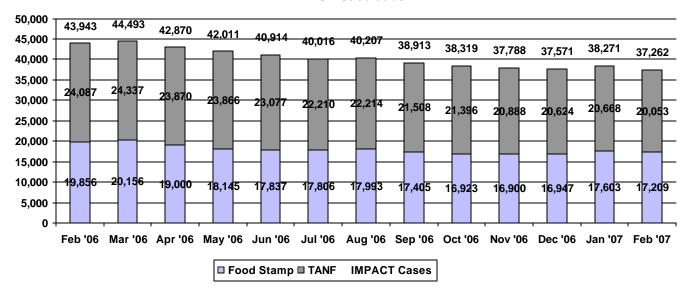
Food Stamps Households and Recipients





IMPACT	Source: FSSA Reports Statistics; FSSA Data Warehouse Project (Employed data)			
	February 2007	January 2007	February 2006	Annual % Change
Number of IMPACT cases (See IMPACT note)	37,262	38,271	43,943	-15.20%
Number of TANF IMPACT Cases	20,053	20,668	24,087	-16.75%
Number of Food Stamp Cases	17,209	17,603	19,856	-13.33%
Total number of adults employed	2,852	2,933	3,245	-12.11%
Number of TANF IMPACT adults employed	1,205	1,240	1,484	-18.80%
Number of Food Stamp adults employed	1,647	1,693	1,761	-6.47%
Total number of adults ineligible due to employment	794	881	752	5.59%
Number of TANF adults	204	239	208	-1.92%
Number of Food Stamp adults	590	642	544	8.46%

IMPACT Caseloads



Prior to October 2003, IMPACT caseloads did not include Employed or Sanction clients. Beginning October 2003, ICES programming changes allowed the capturing of this data.



CHILD CARE	Source: DFR Child Development, CCDF-Prodnew			, CCDF-Prodnew
	February 2007	January 2007	February 2006	Annual % Change
Total Subsidized Child Care Payments	\$11,169,814	\$10,756,893	\$10,017,332	11.50%
Number of CCDF Children	34,222	33,961	30,384	12.63%
Number of Licensed Child Care Homes	2,984	2,972	2,952	1.08%
Licensed Capacity of Child Care Homes	36,538	36,376	35,944	1.65%
Number of Licensed Child Care Centers	607	608	598	1.51%
Licensed Capacity of Child Care Centers	61,172	61,216	60,737	0.72%
Number of Registered Ministries (Capacity not regulated)	638	634	656	-2.74%



February 2007

State of Indiana
Family and Social Services Administration

Monthly Management Report Definitions of Elements

TANF

The Temporary Assistance for Needy Families (TANF) Program provides cash payments to eligible families with children.

TANF Regular

Number of Families

Total number of households or family units participating in TANF- Regular and TANF-I (Incapacitated Parent). It does not include TANF - UP (Unemployed Parent).

Recipient

A person receiving TANF benefits. There may be more than one recipient in a TANF case.

"Adult" recipient is a person 21 years or older or a person 18 or over with at least one child.

"Child" recipient is an unmarried person under 18 deprived of parental support and living with a specified relative.

Payments

Total cash assistance dollars paid to TANF recipients during the month.

Average payment per Case

Total TANF payments divided by the number of TANF cases receiving a grant. A "case" is a household or family unit participating in TANF- Regular and TANF-I (Incapacitated Parent). It does not include TANF - UP (Unemployed Parent).

Average payment per Recipient

Total TANF payments divided by the number of TANF recipients receiving a grant.

Cases with benefits reduced to zero

TANF families whose cash assistance has been reduced to zero due to income or penalty.

TANF UP (Unemployed Parent Program)

Number of Families

Total number of households or family units participating in TANF UP.

Recipient

A person receiving TANF benefits. There may be more than one recipient in a TANF case

"Adult" recipient is a person 21 years or older or a person 18 or over with at least one child.

"Child" recipient is an unmarried person under 18 deprived of parental support and living with a specified relative.

Payments

Total cash assistance dollars paid to TANF recipients during the month.

Average payment per Case

Total TANF payments divided by the number of TANF cases receiving a grant. A "case" is a household or family unit participating in TANF UP.

Average payment per Recipient

Total TANF payments divided by the number of TANF recipients receiving a grant.

Cases with benefits reduced to zero

TANF families whose cash assistance has been reduced to zero due to income or penalty.



State of Indiana Family and Social Services Administration

Monthly Management Report Definitions of Elements

Food Stamps (FS)

Indiana's Food Stamp Program helps eligible low income families supplement their food purchasing dollars with food stamp coupons.

Total Stamps Issued

Dollar value of total food stamps issued during the month.

Total Households

The number of households participating in the FS program.

Total Persons

The number of persons participating in the FS program.

Average Stamps per Household

The total value of food stamps divided by the number of households.

Average Stamps per Person

The total value of food stamps divided by the total number of recipients.

Positive Error Rate

Dollars paid in error divided by total dollars.

Negative Error Rate

Number of erroneously closed or denied cases divided by total number of cases in sample.

Unregressed

Error rate reported by the state before the federal agency has accepted and finalized the results. This rate is subject to revision.

Employment and Training

IMPACT assists TANF/Food Stamp families to become self-sufficient by helping to provide education, training, and job opportunities and overcoming personal barriers to employment.

Total IMPACT Cases

The total number of active cases with IMPACT activities during the month.

IMPACT-TANF

The number of active TANF cases with IMPACT activities during the month.

IMPACT-Food Stamp

The number of active Food Stamp cases with IMPACT activities during the month.

Total Adults Employed

The total number of IMPACT adults employed during the month.

TANF Adults Employed

The total number of TANF-IMPACT participants that were reported employed during the month.

Food Stamp Adults Employed

The total number of FS-IMPACT participants that were reported employed during the month

Total Adults ineligible due to employment

The total number of IMPACT adults cases closed during the month because of income from employment.



State of Indiana
Family and Social Services Administration

Monthly Management Report Definitions of Elements

Child Care

Indiana's child care program provides child caring services reimbursement to eligible families participating in IMPACT, transitioning out of the TANF program, or are low income families at risk of becoming eligible for TANF.

Total Subsidized Child Care Payments

The total value of Child Care Development Fund (CCDF) Child Care Voucher Payments and CCDF Child Care Contract Payments. **Licensed Capacity of Child Care Homes** The number and licensed capacity of

licensed day care homes.

Licensed Capacity of Child Care Centers

The number and licensed capacity of licensed day care centers.

Registered Ministries

The number of registered ministries with child caring facilities. The capacity of registered ministries is not regulated.



State of Indiana
Family and Social Services Administration

Monthly Management Report Definitions of Elements

Data Source Systems

CCDF - Prodnew

State and contractor developed database collecting child care services data.

FSSA Data Warehouse

A data coordinating entity established to

prepare federal TANF reports.

ICES

Indiana Client Eligibility System is a federally certified online, integrated, eligibility system that supports the administration of TANF, Food Stamps, IMPACT, and Medicaid Eligibility.