

MONTHLY MANAGEMENT REPORT Division of Family Resources March 2007

March 2007

State of Indiana Mitchell E. Daniels, Jr. Governor

Family and Social Services Administration

> E. Mitchell Roob Jr. Secretary

Division of Family Resources

Zach Main Director

For question or to obtain a hard copy of this report contact: DMRA@fssa.state.in.us





Division of Family Resources Monthly Management Report Statewide March 2007

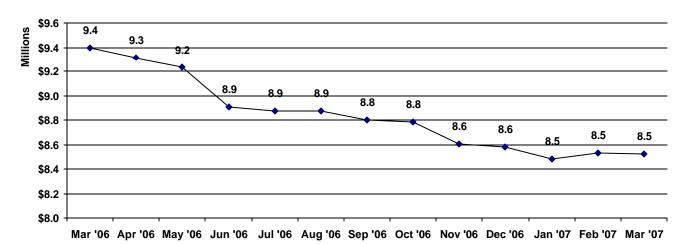
TEMPORARY ASSISTANCE FOR NEEDY FAMILIES (TANF)		S	Source: FSSA Reports	Statistics, ICES
TANF - REGULAR	March 2007	February 2007	March 2006	Annual Change
Number of families receiving TANF grants	39,166	39,330	42,693	-8.26%
Total number of grant recipients	104,869	105,269	114,690	-8.56%
Number of adult grant recipients	31,748	31,858	34,965	-9.20%
Number of child grant recipients	73,121	73,411	79,725	-8.28%
Total payments	\$8,002,703	\$8,022,795	\$8,777,494	-8.83%
Average payment per case	\$204.33	\$203.99	\$205.60	-0.62%
Average payment per person	\$76.31	\$76.21	\$76.53	-0.29%
Number of TANF cases with benefits reduced to zero	4,486	4,630	4,678	-4.10%
Number of TANF recipients with benefits reduced to zero	13,484	13,897	13,977	-3.53%
Number of adult recipients	4,431	4,580	4,596	-3.59%
Number of child recipients	9,053	9,317	9,381	-3.50%
TANF - UNEMPLOYED PARENT				
Number of families receiving TANF-UP grants	1,895	1,887	2,252	-15.85%
Number of recipients receiving TANF-UP grants	8,135	8,124	9,818	-17.14%
Number of adult grant recipients	3,788	3,775	4,505	-15.92%
Number of child grant recipients	4,347	4,349	5,313	-18.18%
Total payments	\$518,483	\$511,784	\$621,377	-16.56%
Average payment per case	\$273.61	\$271.22	\$275.92	-0.84%
Average payment per person	\$63.73	\$63.00	\$63.29	0.70%
Number of TANF-UP cases with benefits reduced to zero	324	338	372	-12.90%
Number of TANF-UP recipients with benefits reduced to zero	1,447	1,499	1,638	-11.66%
Number of adult recipients	648	676	744	-12.90%
Number of child recipients	799	823	894	-10.63%

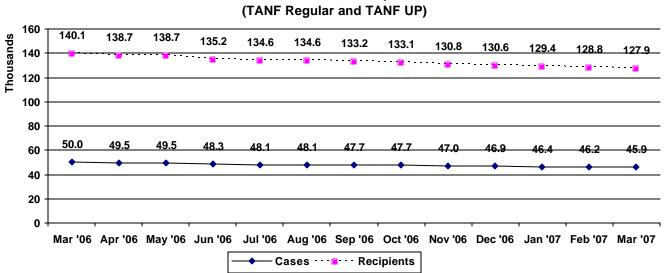


TEMPORARY ASSISTANCE FOR NEEDY FAMILIES (TANF)

Source: FSSA Reports Statistics, ICES







TANF Cases and Recipients



Division of Family Resources Monthly Management Report Statewide March 2007

FOOD STAMPS		s	ource: FSSA Reports	Statistics, ICES
	March 2007	February 2007	March 2006	Annual % Change
Total stamps issued	\$56,126,306	\$55,390,858	\$54,771,014	2.47%
Number of households receiving stamps	254,254	252,223	252,172	0.83%
Number of recipients	587,152	583,210	579,553	1.31%
Average stamps per household	\$220.75	\$219.61	\$217.20	1.64%
Average stamps per recipient	\$95.59	\$94.98	\$94.51	1.15%

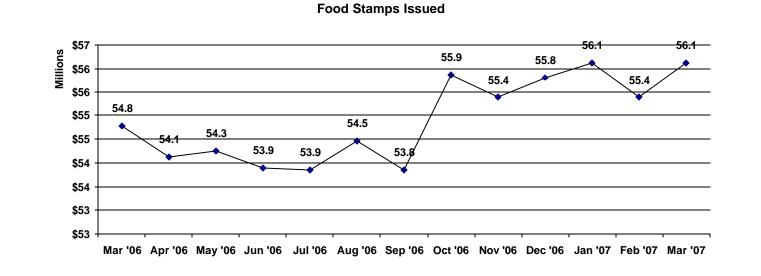
FOOD STAMPS ERROR RATES		S	ource: FSSA Reports	Statistics, ICES
	December 2006	November 2006	October 2006	Cumulative FFY 2006
FFY Cumulative Positive Error Rate	4.50%	4.08%	4.17%	6.49%
Monthly Positive Error Rate	5.33%	3.98%	4.17%	NA
FFY Cumulative Negative Error Rate	5.34%	5.93%	4.69%	5.75%
Monthly Negative Error Rate	4.35%	7.04%	4.69%	NA

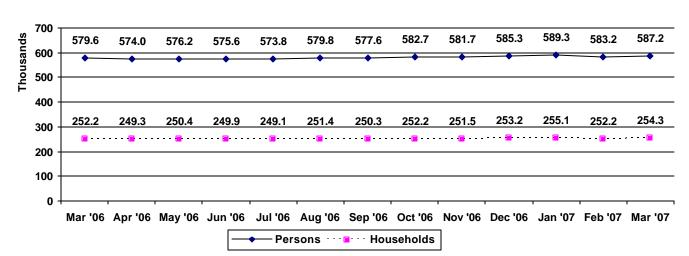
Error Rate data is reported by the state before the federal agency has accepted and finalized the results. This rate is subject to revision. Monthly numbers are taken from the end of the month totals. Error status of cases may be changed by either State or Federal Review process, which would cause a change that might not be reflected in the previous monthly numbers.



FOOD STAMPS

Prepared by:





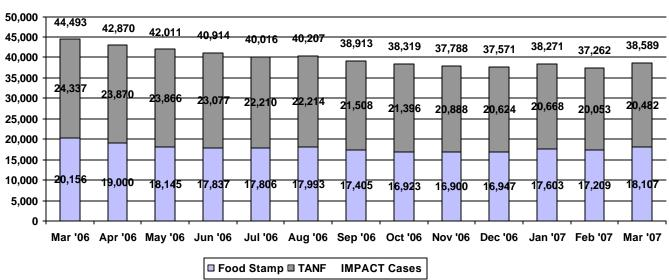
Food Stamps Households and Recipients



Ĩ

Division of Family Resources Monthly Management Report Statewide March 2007

IMPACT	Source: FSSA Reports	s Statistics; FSSA Dat	ta Warehouse Project	(Employed data)
	March 2007	February 2007	March 2006	Annual % Change
Number of IMPACT cases (See IMPACT note)	38,589	37,262	44,493	-13.27%
Number of TANF IMPACT Cases	20,482	20,053	24,337	-15.84%
Number of Food Stamp Cases	18,107	17,209	20,156	-10.17%
Total number of adults employed	3,596	2,852	4,244	-15.27%
Number of TANF IMPACT adults employed	1,541	1,205	1,969	-21.74%
Number of Food Stamp adults employed	2,055	1,647	2,275	-9.67%
Total number of adults ineligible due to employment	766	794	800	-4.25%
Number of TANF adults	208	204	223	-6.73%
Number of Food Stamp adults	558	590	577	-3.29%



IMPACT Caseloads

Prior to October 2003, IMPACT caseloads did not include Employed or Sanction clients. Beginning October 2003, ICES programming changes allowed the capturing of this data.



CHILD CARE	Source: DFR Child Development, CCDF-Prodnew			
	March 2007	February 2007	March 2006	Annual % Change
Total Subsidized Child Care Payments	\$11,017,824	\$11,169,814	\$10,056,677	9.56%
Number of CCDF Children	33,952	34,222	30,375	11.78%
Number of Licensed Child Care Homes	2,975	2,984	2,954	0.71%
Licensed Capacity of Child Care Homes	36,396	36,538	35,960	1.21%
Number of Licensed Child Care Centers	609	607	608	0.16%
Licensed Capacity of Child Care Centers	61,411	61,172	61,383	0.05%
Number of Registered Ministries (Capacity not regulated)	636	638	638	-0.31%



March 2007

State of Indiana Family and Social Services Administration

Monthly Management Report **Definitions of Elements**

TANF

The Temporary Assistance for Needy Families (TANF) Program provides cash payments to eligible families with children.

TANF Regular

Number of Families

Total number of households or family units participating in TANF- Regular and TANF-I (Incapacitated Parent). It does not include TANF - UP (Unemployed Parent).

Recipient

A person receiving TANF benefits. There may be more than one recipient in a TANF case.

"Adult" recipient is a person 21 years or older or a person 18 or over with at least one child.

"Child" recipient is an unmarried person under 18 deprived of parental support and living with a specified relative.

Pavments

Prepared by:

Total cash assistance dollars paid to TANF recipients during the month.

Average payment per Case

Total TANF payments divided by the number of TANF cases receiving a grant. A "case" is a household or family unit participating in TANF- Regular and TANF-I (Incapacitated Parent). It does not include

TANF - UP (Unemployed Parent). Average payment per Recipient

Total TANF payments divided by the number of TANF recipients receiving a grant.

Cases with benefits reduced to zero

TANF families whose cash assistance has been reduced to zero due to income or penalty.

TANF UP (Unemployed Parent Program)

Number of Families

Total number of households or family units participating in TANF UP.

Recipient

A person receiving TANF benefits. There may be more than one recipient in a TANF case.

"Adult" recipient is a person 21 years or older or a person 18 or over with at least one child.

"Child" recipient is an unmarried person under 18 deprived of parental support and living with a specified relative.

Pavments

Total cash assistance dollars paid to TANF recipients during the month.

Average payment per Case

Total TANF payments divided by the number of TANF cases receiving a grant. A "case" is a household or family unit participating in TANF UP.

Average payment per Recipient

Total TANF payments divided by the number of TANF recipients receiving a arant.

Cases with benefits reduced to zero

TANF families whose cash assistance has been reduced to zero due to income or penalty.



State of Indiana Family and Social Services Administration

Monthly Management Report **Definitions of Elements**

Food Stamps (FS)

Indiana's Food Stamp Program helps eligible low income families supplement their food purchasing dollars with food stamp coupons.

Total Stamps Issued

Dollar value of total food stamps issued during the month.

Total Households

The number of households participating in the FS program.

Total Persons

The number of persons participating in the FS program.

Average Stamps per Household

The total value of food stamps divided by the number of households.

Average Stamps per Person

The total value of food stamps divided by the total number of recipients.

Positive Error Rate

Dollars paid in error divided by total dollars. **Negative Error Rate**

Number of erroneously closed or denied cases divided by total number of cases in sample.

Unregressed

Error rate reported by the state before the federal agency has accepted and finalized the results. This rate is subject to revision.

Employment and Training

IMPACT assists TANF/Food Stamp families to become self-sufficient by helping to provide education, training, and job opportunities and overcoming personal barriers to employment.

Total IMPACT Cases

The total number of active cases with IMPACT activities during the month. **IMPACT-TANF**

The number of active TANF cases with IMPACT activities during the month.

IMPACT-Food Stamp

The number of active Food Stamp cases with IMPACT activities during the month.

Total Adults Employed The total number of IMPACT adults employed during the month.

TANF Adults Employed

The total number of TANF-IMPACT participants that were reported employed during the month.

Food Stamp Adults Employed

The total number of FS-IMPACT participants that were reported employed during the month.

Total Adults ineligible due to employment

The total number of IMPACT adults cases closed during the month because of income from employment.



State of Indiana **Family and Social Services Administration**

Monthly Management Report **Definitions of Elements**

Child Care

Indiana's child care program provides child caring services reimbursement to eligible families participating in IMPACT, transitioning out of the TANF program, or are low income families at risk of becoming eligible for TANF.

Total Subsidized Child Care Payments

The total value of Child Care Development Fund (CCDF) Child Care Voucher Payments and CCDF Child Care Contract Payments. Licensed Capacity of Child Care Homes The number and licensed capacity of licensed day care homes.

Licensed Capacity of Child Care Centers

The number and licensed capacity of licensed day care centers.

Registered Ministries

Prepared by:

The number of registered ministries with child caring facilities. The capacity of registered ministries is not regulated.



State of Indiana Family and Social Services Administration

Monthly Management Report Definitions of Elements

Data Source Systems

CCDF – Prodnew

State and contractor developed database collecting child care services data. **FSSA Data Warehouse** A data coordinating entity established to prepare federal TANF reports. **ICES**

Indiana Client Eligibility System is a federally certified online, integrated, eligibility system that supports the administration of TANF, Food Stamps, IMPACT, and Medicaid Eligibility.