

MONTHLY MANAGEMENT REPORT Division of Family Resources August 2007

August 2007

State of Indiana Mitchell E. Daniels, Jr. Governor

Family and Social Services Administration

> E. Mitchell Roob Jr. Secretary

Division of Family Resources

Zach Main Director

For question or to obtain a hard copy of this report contact: DFRReportsandStatistics@fssa.IN.gov





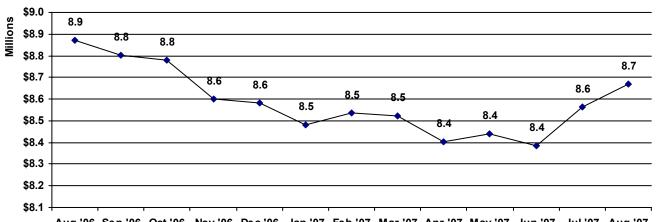
TEMPORARY ASSISTANCE FOR NEEDY FAMILIES (TANF)			Source: FSSA Reports	S_Statistics, ICES
TANF - REGULAR	August 2007	July 2007	August 2006	Annual Change
Number of families receiving TANF grants	39,763	39,357	41,060	-3.16%
Total number of grant recipients	106,676	105,597	110,629	-3.57%
Number of adult grant recipients	32,456	32,060	33,463	-3.01%
Number of child grant recipients	74,220	73,537	77,166	-3.82%
Total payments	\$8,157,707	\$8,063,323	\$8,380,659	-2.66%
Average payment per case	\$205.16	\$204.88	\$204.11	0.51%
Average payment per person	\$76.47	\$76.36	\$75.75	0.95%
Number of TANF cases with benefits reduced to zero	4,487	4,514	4,815	-6.81%
Number of TANF recipients with benefits reduced to zero	13,264	13,379	14,248	-6.91%
Number of adult recipients	4,422	4,447	4,742	-6.75%
Number of child recipients	8,842	8,932	9,506	-6.99%
TANF - UNEMPLOYED PARENT				
Number of families receiving TANF-UP grants	1,879	1,816	1,868	0.59%
Number of recipients receiving TANF-UP grants	8,070	7,787	8,088	-0.22%
Number of adult grant recipients	3,758	3,632	3,733	0.67%
Number of child grant recipients	4,312	4,155	4,355	-0.99%
Total payments	\$513,266	\$498,224	\$491,244	4.48%
Average payment per case	\$273.16	\$274.35	\$262.98	3.87%
Average payment per person	\$63.60	\$63.98	\$60.74	4.72%
Number of TANF-UP cases with benefits reduced to zero	307	327	359	-14.48%
Number of TANF-UP recipients with benefits reduced to zero	1,362	1,459	1,608	-15.30%
Number of adult recipients	614	654	718	-14.48%
Number of child recipients	748	805	890	-15.96%



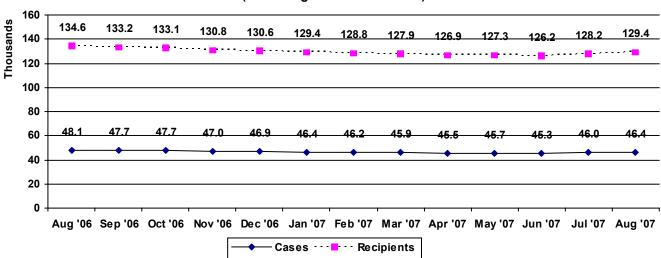
TEMPORARY ASSISTANCE FOR NEEDY FAMILIES (TANF)

Source: FSSA Reports Statistics, ICES





Aug '06 Sep '06 Oct '06 Nov '06 Dec '06 Jan '07 Feb '07 Mar '07 Apr '07 May '07 Jun '07 Jul '07 Aug '07



TANF Cases and Recipients (TANF Regular and TANF UP)



OD STAMPS			Source: FSSA Report	s Statistics, ICES
	August 2007	July 2007	August 2006	Annual % Change
Total stamps issued	\$58,331,329	\$57,584,657	\$54,457,903	7.11%
Number of households receiving stamps	257,232	254,557	251,436	2.31%
Number of recipients	596,507	589,626	579,762	2.89%
Average stamps per household	\$226.77	\$226.22	\$216.59	4.70%
Average stamps per recipient	\$97.79	\$97.66	\$93.93	4.11%

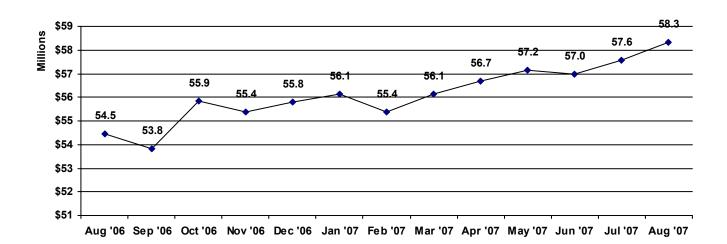
FOOD STAMPS ERROR RATES		:	Source: FSSA Reports	s_Statistics, ICES
	May 2007	April 2007	March 2007	Cumulative FFY 2006
FFY Cumulative Positive Error Rate	6.71%	7.14%	6.44%	6.49%
Monthly Positive Error Rate	3.96%	11.45%	6.16%	NA
FFY Cumulative Negative Error Rate	4.73%	4.73%	4.42%	5.75%
Monthly Negative Error Rate	4.76%	6.90%	7.02%	NA

Error Rate data is reported by the state before the federal agency has accepted and finalized the results. This rate is subject to revision. Monthly numbers are taken from the end of the month totals. Error status of cases may be changed by either State or Federal Review process, which would cause a change that might not be reflected in the previous monthly numbers.



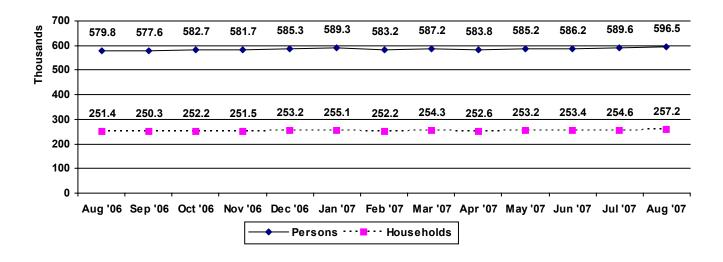
FOOD STAMPS

Source: FSSA Reports Statistics, ICES



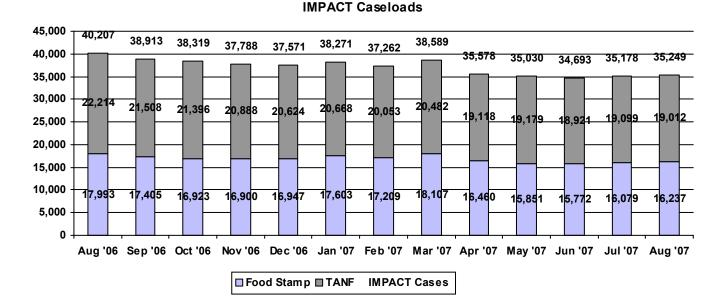
Food Stamps Issued







PACT Source: FSSA Reports Statistics; FSSA Data Warehouse Project (Employed data)				
	August 2007	July 2007	August 2006	Annual % Change
Number of IMPACT cases (See IMPACT note)	35,249	35,178	40,207	-12.33%
Number of TANF IMPACT Cases	19,012	19,099	22,214	-14.41%
Number of Food Stamp Cases	16,237	16,079	17,993	-9.76%
Total number of adults employed	3,880	3,271	4,370	-11.21%
Number of TANF IMPACT adults employed	1,713	1,413	2,016	-15.03%
Number of Food Stamp adults employed	2,167	1,858	2,354	-7.94%
Total number of adults ineligible due to employment	939	891	1,037	-9.45%
Number of TANF adults	214	179	243	-11.93%
Number of Food Stamp adults	725	712	794	-8.69%



Prior to October 2003, IMPACT caseloads did not include Employed or Sanction clients. Beginning October 2003, ICES programming changes allowed the capturing of thi data. April 2007 there was a change in the data collection procedure causing the employed numbers to be low for that month.



LD CARE	Source: DFR Child Development, CCDF-Prodney			
	August 2007	July 2007	August 2006	Annual % Change
Total Subsidized Child Care Payments	\$11,680,040	\$12,032,420	\$11,495,741	1.60%
Number of CCDF Children	33,184	34,182	33,083	0.31%
Number of Licensed Child Care Homes	3,011	2,998	2,950	2.07%
Licensed Capacity of Child Care Homes	36,968	36,880	36,030	2.60%
Number of Licensed Child Care Centers	604	605	605	-0.17%
Licensed Capacity of Child Care Centers	61,386	61,255	61,175	0.34%
Number of Registered Ministries (Capacity not regulated)	655	637	631	3.80%



August 2007

State of Indiana Family and Social Services Administration

Monthly Management Report Definitions of Elements

TANF

The Temporary Assistance for Needy Families (TANF) Program provides cash payments to eligible families with children.

TANF Regular

Number of Families

Total number of households or family units participating in TANF- Regular and TANF-I (Incapacitated Parent). It does not include TANF - UP (Unemployed Parent).

Recipient

A person receiving TANF benefits. There may be more than one recipient in a TANF case.

"Adult" recipient is a person 21 years or older or a person 18 or over with at least one child.

"Child" recipient is an unmarried person under 18 deprived of parental support and living with a specified relative.

Payments

Total cash assistance dollars paid to TANF recipients during the month.

Average payment per Case

Total TANF payments divided by the number of TANF cases receiving a grant. A "case" is a household or family unit participating in TANF- Regular and TANF-I (Incapacitated Parent). It does not include TANF - UP (Unemployed Parent).

Average payment per Recipient

Total TANF payments divided by the number of TANF recipients receiving a grant.

Cases with benefits reduced to zero

TANF families whose cash assistance has been reduced to zero due to income or penalty.

TANF UP (Unemployed Parent Program)

Number of Families

Total number of households or family units participating in TANF UP.

Recipient

A person receiving TANF benefits. There may be more than one recipient in a TANF case.

"Adult" recipient is a person 21 years or older or a person 18 or over with at least one child.

"Child" recipient is an unmarried person under 18 deprived of parental support and living with a specified relative.

Payments

Total cash assistance dollars paid to TANF recipients during the month.

Average payment per Case

Total TANF payments divided by the number of TANF cases receiving a grant. A "case" is a household or family unit participating in TANF UP.

Average payment per Recipient

Total TANF payments divided by the number of TANF recipients receiving a grant.

Cases with benefits reduced to zero

TANF families whose cash assistance has been reduced to zero due to income or penalty.



State of Indiana Family and Social Services Administration

Monthly Management Report Definitions of Elements

Food Stamps (FS)

Indiana's Food Stamp Program helps eligible low income families supplement their food purchasing dollars with food stamp coupons.

Total Stamps Issued

Dollar value of total food stamps issued during the month.

Total Households

The number of households participating in the FS program.

Total Persons

The number of persons participating in the FS program.

Average Stamps per Household

The total value of food stamps divided by the number of households.

Average Stamps per Person

The total value of food stamps divided by the total number of recipients.

Positive Error Rate

Dollars paid in error divided by total dollars. **Negative Error Rate**

Number of erroneously closed or denied cases divided by total number of cases in sample.

Unregre ssed

Error rate reported by the state before the federal agency has accepted and finalized the results. This rate is subject to revision.

Employment and Training

IMPACT assists TANF/Food Stamp families to become self-sufficient by helping to provide education, training, and job opportunities and overcoming personal barriers to employment.

Total IMPACT Cases

The total number of active cases with IMPACT activities during the month. **IMPACT-TANF**

The number of active TANF cases with IMPACT activities during the month.

IMPACT-Food Stamp

The number of active Food Stamp cases with IMPACT activities during the month.

Total Adults Employed The total number of IMPACT adults employed during the month.

TANF Adults Employed

The total number of TANF-IMPACT participants that were reported employed during the month.

Food Stamp Adults Employed

The total number of FS-IMPACT participants that were reported employed during the month.

Total Adults ineligible due to employment

The total number of IMPACT adults cases closed during the month because of income from employment.



State of Indiana Family and Social Services Administration

Monthly Management Report Definitions of Elements

Child Care

Indiana's child care program provides child caring services reimbursement to eligible families participating in IMPACT, transitioning out of the TANF program, or are low income families at risk of becoming eligible for TANF.

Total Subsidized Child Care Payments

The total value of Child Care Development Fund (CCDF) Child Care Voucher Payments and CCDF Child Care Contract Payments. **Licensed Capacity of Child Care Homes** The number and licensed capacity of licensed day care homes. **Licensed Capacity of Child Care Centers** The number and licensed capacity of

licensed day care centers.

Registered Ministries

The number of registered ministries with child caring facilities. The capacity of registered ministries is not regulated.



State of Indiana Family and Social Services Administration

Monthly Management Report Definitions of Elements

Data Source Systems

CCDF – Prodnew

State and contractor developed database collecting child care services data. **FSSA Data Warehouse** A data coordinating entity established to

prepare federal TANF reports. **ICES**

Indiana Client Eligibility System is a federally certified online, integrated, eligibility system that supports the administration of TANF, Food Stamps, IMPACT, and Medicaid Eligibility.