

**MONTHLY MANAGEMENT REPORT** Division of Family Resources January 2008

# January 2008

**State of Indiana** Mitchell E. Daniels, Jr. Governor

Family and Social Services Administration

> E. Mitchell Roob Jr. Secretary

**Division of Family Resources** 

Zach Main Director

For question or to obtain a hard copy of this report contact: DFRReportsandStatistics@fssa.IN.gov





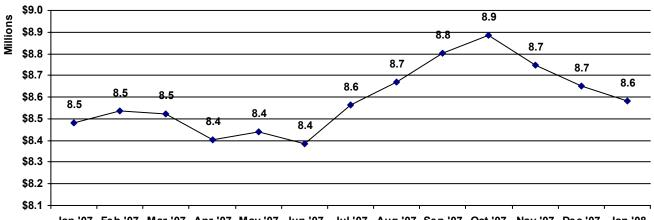
TEMPORARY ASSISTANCE FOR NEEDY FAMILIES (TANF)			Source: FSSA Reports	S_Statistics, ICES
TANF - REGULAR	January 2008	December 2007	January 2007	Annual Change
Number of families receiving TANF grants	37,500	38,473	39,390	-4.80%
Total number of grant recipients	99,444	102,303	105,686	-5.91%
Number of adult grant recipients	30,032	30,984	31,944	-5.99%
Number of child grant recipients	69,412	71,319	73,742	-5.87%
Total payments	\$7,742,634	\$7,936,283	\$7,998,188	-3.20%
Average payment per case	\$206.47	\$206.28	\$203.05	1.68%
Average payment per person	\$77.86	\$77.58	\$75.68	2.88%
Number of TANF cases with benefits reduced to zero	4,351	4,507	4,800	-9.35%
Number of TANF recipients with benefits reduced to zero	12,717	13,235	14,311	-11.14%
Number of adult recipients	4,228	4,405	4,751	-11.01%
Number of child recipients	8,489	8,830	9,560	-11.20%
TANF - UNEMPLOYED PARENT				
Number of families receiving TANF-UP grants	2,991	2,512	1,806	65.61%
Number of recipients receiving TANF-UP grants	12,251	10,479	7,815	56.76%
Number of adult grant recipients	5,521	4,769	3,612	52.85%
Number of child grant recipients	6,730	5,710	4,203	60.12%
Total payments	\$837,429	\$714,535	\$483,350	73.26%
Average payment per case	\$279.98	\$284.45	\$267.64	4.61%
Average payment per person	\$68.36	\$68.19	\$61.85	10.52%
Number of TANF-UP cases with benefits reduced to zero	362	341	361	0.28%
Number of TANF-UP recipients with benefits reduced to zero	1,576	1,472	1,617	-2.54%
Number of adult recipients	705	671	721	-2.22%
Number of child recipients	871	801	896	-2.79%



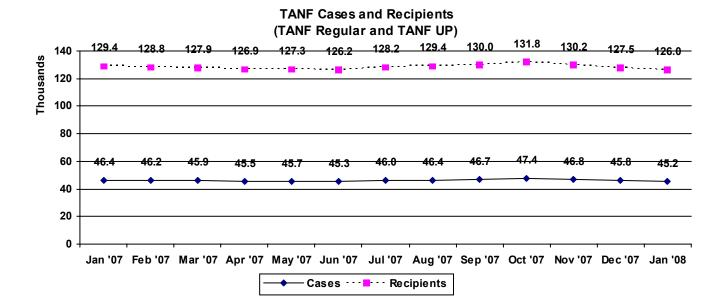
### TEMPORARY ASSISTANCE FOR NEEDY FAMILIES (TANF)

Source: FSSA Reports Statistics, ICES





Jan '07 Feb '07 Mar '07 Apr '07 May '07 Jun '07 Jul '07 Aug '07 Sep '07 Oct '07 Nov '07 Dec '07 Jan '08





D STAMPS			Source: FSSA Reports	s Statistics, ICES
	January 2008	December 2007	January 2007	Annual % Change
Total stamps issued	\$61,704,316	\$61,690,172	\$56,117,886	9.95%
Number of households receiving stamps	261,914	260,901	255,106	2.67%
Number of recipients	608,080	606,704	589,303	3.19%
Average stamps per household	\$235.59	\$236.45	\$219.98	7.10%
Average stamps per recipient	\$101.47	\$101.68	\$95.23	6.56%

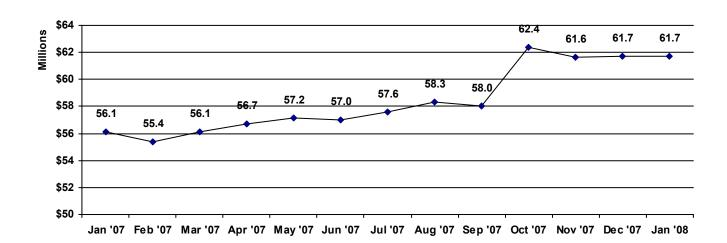
FOOD STAMPS ERROR RATES		;	Source: FSSA Reports	S_Statistics, ICES
	October 2007	September 2007	August 2007	Cumulative FFY 2007
FFY Cumulative Positive Error Rate	3.65%	6.84%	6.99%	6.84%
Monthly Positive Error Rate	3.65%	5.01%	8.65%	NA
FFY Cumulative Negative Error Rate	6.94%	5.78%	5.92%	5.78%
Monthly Negative Error Rate	6.94%	4.29%	8.33%	NA

Error Rate data is reported by the state before the federal agency has accepted and finalized the results. This rate is subject to revision. Monthly numbers are taken from the end of the month totals. Error status of cases may be changed by either State or Federal Review process, which would cause a change that might not be reflected in the previous monthly numbers.

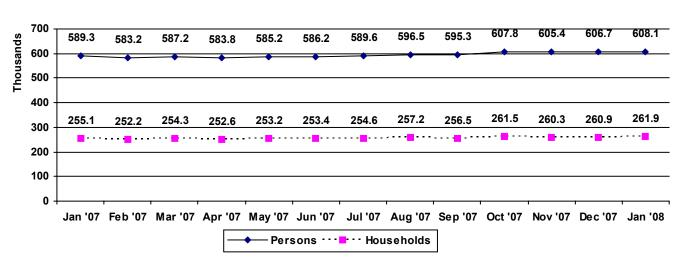


FOOD STAMPS

Source: FSSA Reports Statistics, ICES



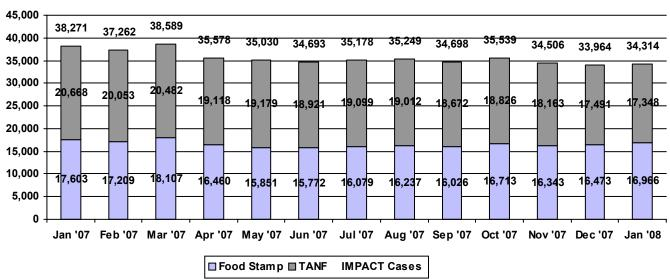
Food Stamps Issued



### Food Stamps Households and Recipients



IMPACT	Source: FSSA Reports Statistics; FSSA Data Warehouse Project (Employed data			
	January 2008	December 2007	January 2007	Annual % Change
Number of IMPACT cases (See IMPACT note)	34,314	33,964	38,271	-10.34%
Number of TANF IMPACT Cases	17,348	17,491	20,668	-16.06%
Number of Food Stamp Cases	16,966	16,473	17,603	-3.62%
Total number of adults employed	1,209	2,769	2,933	-58.78%
Number of TANF IMPACT adults employed	485	1,163	1,240	-60.89%
Number of Food Stamp adults employed	724	1,606	1,693	-57.24%
Total number of adults ineligible due to employment	893	988	881	1.36%
Number of TANF adults	236	271	239	-1.26%
Number of Food Stamp adults	657	717	642	2.34%



IMPACT Caseloads

Prior to October 2003, IMPACT caseloads did not include Employed or Sanction clients. Beginning October 2003, ICES programming changes allowed the capturing of thi data. April 2007 there was a change in the data collection procedure causing the employed numbers to be low for that month.



LD CARE	Source: DFR Child Development, CCDF-Prodnew			
	January 2008	December 2007	January 2007	Annual % Change
Total Subsidized Child Care Payments	\$11,047,640	\$11,931,626	\$10,756,893	2.70%
Number of CCDF Children	35,201	35,815	33,961	3.65%
Number of Licensed Child Care Homes	3,023	3,012	2,972	1.72%
Licensed Capacity of Child Care Homes	37,176	37,046	36,376	2.20%
Number of Licensed Child Care Centers	602	603	608	-0.99%
Licensed Capacity of Child Care Centers	61,449	61,445	61,216	0.38%
Number of Registered Ministries (Capacity not regulated)	658	661	634	3.79%



# January 2008

State of Indiana Family and Social Services Administration

# Monthly Management Report Definitions of Elements

# TANF

The Temporary Assistance for Needy Families (TANF) Program provides cash payments to eligible families with children.

# TANF Regular

### Number of Families

Total number of households or family units participating in TANF- Regular and TANF-I (Incapacitated Parent). It does not include TANF - UP (Unemployed Parent).

### Recipient

A person receiving TANF benefits. There may be more than one recipient in a TANF case.

"Adult" recipient is a person 21 years or older or a person 18 or over with at least one child.

**"Child"** recipient is an unmarried person under 18 deprived of parental support and living with a specified relative.

### Payments

Total cash assistance dollars paid to TANF recipients during the month.

### Average payment per Case

Total TANF payments divided by the number of TANF cases receiving a grant. A "case" is a household or family unit participating in TANF- Regular and TANF-I (Incapacitated Parent). It does not include TANF - UP (Unemployed Parent).

# Average payment per Recipient

Total TANF payments divided by the number of TANF recipients receiving a grant.

### Cases with benefits reduced to zero

TANF families whose cash assistance has been reduced to zero due to income or penalty.

# TANF UP (Unemployed Parent Program)

### **Number of Families**

Total number of households or family units participating in TANF UP.

### Recipient

A person receiving TANF benefits. There may be more than one recipient in a TANF case.

"Adult" recipient is a person 21 years or older or a person 18 or over with at least one child.

**"Child"** recipient is an unmarried person under 18 deprived of parental support and living with a specified relative.

### Payments

Total cash assistance dollars paid to TANF recipients during the month.

### Average payment per Case

Total TANF payments divided by the number of TANF cases receiving a grant. A "case" is a household or family unit participating in TANF UP.

Average payment per Recipient

Total TANF payments divided by the number of TANF recipients receiving a grant.

# Cases with benefits reduced to zero

TANF families whose cash assistance has been reduced to zero due to income or penalty.



State of Indiana Family and Social Services Administration

# Monthly Management Report Definitions of Elements

# Food Stamps (FS)

Indiana's Food Stamp Program helps eligible low income families supplement their food purchasing dollars with food stamp coupons.

### **Total Stamps Issued**

Dollar value of total food stamps issued during the month.

### Total Households

The number of households participating in the FS program.

# Total Persons

The number of persons participating in the FS program.

### Average Stamps per Household

The total value of food stamps divided by the number of households.

### Average Stamps per Person

The total value of food stamps divided by the total number of recipients.

### Positive Error Rate

Dollars paid in error divided by total dollars. **Negative Error Rate** 

Number of erroneously closed or denied cases divided by total number of cases in sample.

### Unregre ssed

Error rate reported by the state before the federal agency has accepted and finalized the results. This rate is subject to revision.

# **Employment and Training**

IMPACT assists TANF/Food Stamp families to become self-sufficient by helping to provide education, training, and job opportunities and overcoming personal barriers to employment.

### Total IMPACT Cases

The total number of active cases with IMPACT activities during the month. **IMPACT-TANF** 

The number of active TANF cases with IMPACT activities during the month.

### IMPACT-Food Stamp

The number of active Food Stamp cases with IMPACT activities during the month.

**Total Adults Employed** The total number of IMPACT adults employed during the month.

### **TANF Adults Employed**

The total number of TANF-IMPACT participants that were reported employed during the month.

### Food Stamp Adults Employed

The total number of FS-IMPACT participants that were reported employed during the month.

# Total Adults ineligible due to employment

The total number of IMPACT adults cases closed during the month because of income from employment.



State of Indiana Family and Social Services Administration

# Monthly Management Report Definitions of Elements

# **Child Care**

Indiana's child care program provides child caring services reimbursement to eligible families participating in IMPACT, transitioning out of the TANF program, or are low income families at risk of becoming eligible for TANF.

# Total Subsidized Child Care Payments

The total value of Child Care Development Fund (CCDF) Child Care Voucher Payments and CCDF Child Care Contract Payments. **Licensed Capacity of Child Care Homes** The number and licensed capacity of licensed day care homes. **Licensed Capacity of Child Care Centers** The number and licensed capacity of licensed day care centers.

# Registered Ministries

The number of registered ministries with child caring facilities. The capacity of registered ministries is not regulated.



State of Indiana Family and Social Services Administration

# Monthly Management Report Definitions of Elements

# **Data Source Systems**

### CCDF – Prodnew

State and contractor developed database collecting child care services data. **FSSA Data Warehouse** A data coordinating entity established to

prepare federal TANF reports. **ICES** 

Indiana Client Eligibility System is a federally certified online, integrated, eligibility system that supports the administration of TANF, Food Stamps, IMPACT, and Medicaid Eligibility.

March 2008