

MONTHLY MANAGEMENT REPORT

Division of Family Resources
July 2007

July 2007

State of IndianaMitchell E. Daniels, Jr.
Governor

Family and Social Services
Administration

E. Mitchell Roob Jr. Secretary

Division of Family Resources

Zach Main Director

For question or to obtain a hard copy of this report contact: DMRA@fssa.state.in.us





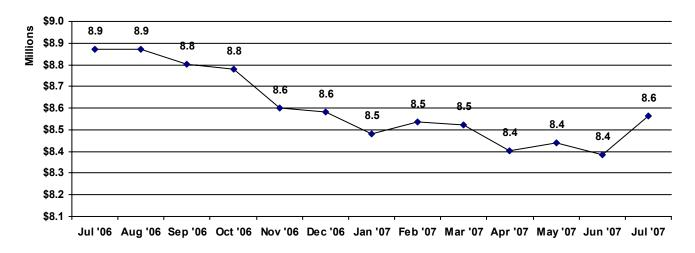
TEMPORARY ASSISTANCE FOR NEEDY FAMILIES (TANF) Source: FSSA Reports _Sta			S_Statistics, ICES	
TANF - REGULAR	July 2007	June 2007	July 2006	Annual Change
Number of families receiving TANF grants	39,357	38,661	41,122	-4.29%
Total number of grant recipients	105,597	103,618	110,733	-4.64%
Number of adult grant recipients	32,060	31,321	33,500	-4.30%
Number of child grant recipients	73,537	72,297	77,233	-4.79%
Total payments	\$8,063,323	\$7,904,857	\$8,372,874	-3.70%
Average payment per case	\$204.88	\$204.47	\$203.61	0.62%
Average payment per person	\$76.36	\$76.29	\$75.61	0.99%
Number of TANF cases with benefits reduced to zero	4,514	4,553	4,736	-4.69%
Number of TANF recipients with benefits reduced to zero	13,379	13,455	13,913	-3.84%
Number of adult recipients	4,447	4,482	4,655	-4.47%
Number of child recipients	8,932	8,973	9,258	-3.52%
TANF - UNEMPLOYED PARENT				
Number of families receiving TANF-UP grants	1,816	1,752	1,896	-4.22%
Number of recipients receiving TANF-UP grants	7,787	7,566	8,265	-5.78%
Number of adult grant recipients	3,632	3,503	3,789	-4.14%
Number of child grant recipients	4,155	4,063	4,476	-7.17%
Total payments	\$498,224	\$478,862	\$498,405	-0.04%
Average payment per case	\$274.35	\$273.32	\$262.87	4.37%
Average payment per person	\$63.98	\$63.29	\$60.30	6.10%
Number of TANF-UP cases with benefits reduced to zero	327	358	387	-15.50%
Number of TANF-UP recipients with benefits reduced to zero	1,459	1,574	1,732	-15.76%
Number of adult recipients	654	714	774	-15.50%
Number of child recipients	805	860	958	-15.97%



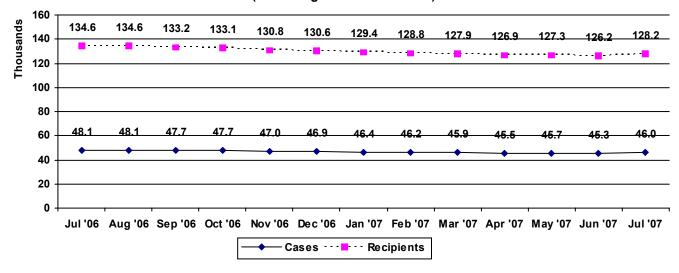
TEMPORARY ASSISTANCE FOR NEEDY FAMILIES (TANF)

Source: FSSA Reports Statistics, ICES

TANF Regular And TANF UP Cash Assistance



TANF Cases and Recipients (TANF Regular and TANF UP)





FOOD STAMPS		;	Source: FSSA Reports	s Statistics, ICES
	July 2007	June 2007	July 2006	Annual % Change
Total stamps issued	\$57,584,657	\$56,980,475	\$53,857,874	6.92%
Number of households receiving stamps	254,557	253,443	249,080	2.20%
Number of recipients	589,626	586,156	573,832	2.75%
Average stamps per household	\$226.22	\$224.83	\$216.23	4.62%
Average stamps per recipient	\$97.66	\$97.21	\$93.86	4.06%

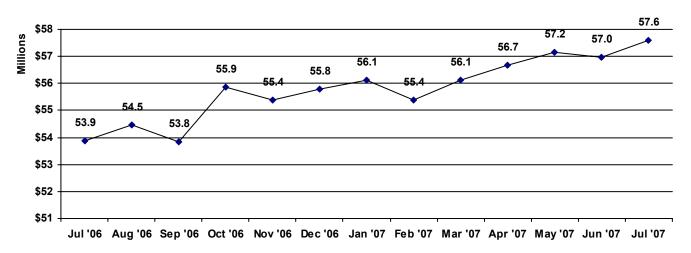
OOD STAMPS ERROR RATES			Source: FSSA Report	s ₋Statistics, ICES
	April 2007	March 2007	February 2007	Cumulative FFY 2006
FFY Cumulative Positive Error Rate	7.14%	6.44%	6.53%	6.49%
Monthly Positive Error Rate	11.45%	6.16%	4.77%	NA
FFY Cumulative Negative Error Rate	4.73%	4.42%	3.96%	5.75%
Monthly Negative Error Rate	6.90%	7.02%	1.85%	NA

Error Rate data is reported by the state before the federal agency has accepted and finalized the results. This rate is subject to revision. Monthly numbers are taken from the end of the month totals. Error status of cases may be changed by either State or Federal Review process, which would cause a change that might not be reflected in the previous monthly numbers.

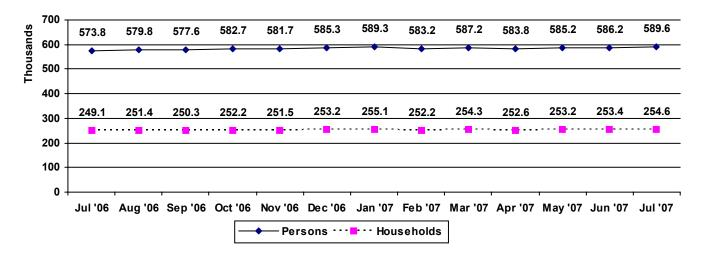


FOOD STAMPS Source: FSSA Reports Statistics, ICES

Food Stamps Issued



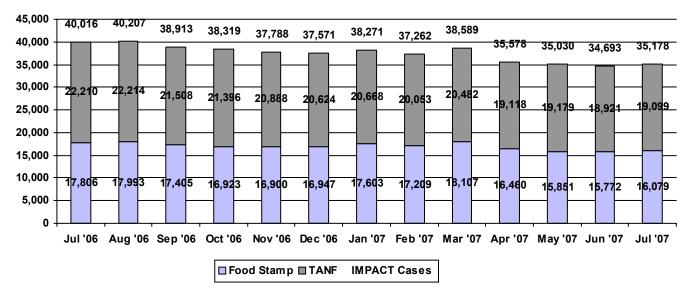
Food Stamps Households and Recipients





Source: FSSA Repor	rts Statistics; FSSA D	ata Warehouse Projec	ct (Employed data)
July 2007	June 2007	July 2006	Annual % Change
35,178	34,693	40,016	-12.09%
19,099	18,921	22,210	-14.01%
16,079	15,772	17,806	-9.70%
3,271	1,422	3,517	-6.99%
1,413	558	1,596	-11.47%
1,858	864	1,921	-3.28%
891	1,073	1,194	-25.38%
179	225	287	-37.63%
712	848	907	-21.50%
	July 2007 35,178 19,099 16,079 3,271 1,413 1,858 891 179	July 2007 June 2007 35,178 34,693 19,099 18,921 16,079 15,772 3,271 1,422 1,413 558 1,858 864 891 1,073 179 225	35,178 34,693 40,016 19,099 18,921 22,210 16,079 15,772 17,806 3,271 1,422 3,517 1,413 558 1,596 1,858 864 1,921 891 1,073 1,194 179 225 287

IMPACT Caseloads



Prior to October 2003, IMPACT caseloads did not include Employed or Sanction clients. Beginning October 2003, ICES programming changes allowed the capturing of thi data. April 2007 there was a change in the data collection procedure causing the employed numbers to be low for that month.



CHILD CARE Source: DFR Child Development, CCDF-Produ				t, CCDF-Prodnew
	July 2007	June 2007	July 2006	Annual % Change
Total Subsidized Child Care Payments	\$12,032,420	\$11,545,229	\$11,650,401	3.28%
Number of CCDF Children	34,182	35,282	33,306	2.63%
Number of Licensed Child Care Homes	2,998	2,992	2,953	1.52%
Licensed Capacity of Child Care Homes	36,880	36,642	36,068	2.25%
Number of Licensed Child Care Centers	605	606	599	1.00%
Licensed Capacity of Child Care Centers	61,255	61,308	60,760	0.81%
Number of Registered Ministries (Capacity not regulated)	637	645	624	2.08%



July 2007

State of Indiana
Family and Social Services Administration

Monthly Management Report Definitions of Elements

TANF

The Temporary Assistance for Needy Families (TANF) Program provides cash payments to eligible families with children.

TANF Regular Number of Families

Total number of households or family units participating in TANF- Regular and TANF-I (Incapacitated Parent). It does not include TANF - UP (Unemployed Parent).

Recipient

A person receiving TANF benefits. There may be more than one recipient in a TANF case.

"Adult" recipient is a person 21 years or older or a person 18 or over with at least one child.

"Child" recipient is an unmarried person under 18 deprived of parental support and living with a specified relative.

Payments

Total cash assistance dollars paid to TANF recipients during the month.

Average payment per Case

Total TANF payments divided by the number of TANF cases receiving a grant. A "case" is a household or family unit participating in TANF- Regular and TANF-I (Incapacitated Parent). It does not include TANF - UP (Unemployed Parent).

Average payment per Recipient

Total TANF payments divided by the number of TANF recipients receiving a grant.

Cases with benefits reduced to zero

TANF families whose cash assistance has been reduced to zero due to income or penalty.

TANF UP (Unemployed Parent Program)

Number of Families

Total number of households or family units participating in TANF UP.

Recipient

A person receiving TANF benefits. There may be more than one recipient in a TANF case.

"Adult" recipient is a person 21 years or older or a person 18 or over with at least one child.

"Child" recipient is an unmarried person under 18 deprived of parental support and living with a specified relative.

Payments

Total cash assistance dollars paid to TANF recipients during the month.

Average payment per Case

Total TANF payments divided by the number of TANF cases receiving a grant. A "case" is a household or family unit participating in TANF UP.

Average payment per Recipient

Total TANF payments divided by the number of TANF recipients receiving a grant.

Cases with benefits reduced to zero

TANF families whose cash assistance has been reduced to zero due to income or penalty.



State of Indiana
Family and Social Services Administration

Monthly Management Report Definitions of Elements

Food Stamps (FS)

Indiana's Food Stamp Program helps eligible low income families supplement their food purchasing dollars with food stamp coupons.

Total Stamps Issued

Dollar value of total food stamps issued during the month.

Total Households

The number of households participating in the FS program.

Total Persons

The number of persons participating in the FS program.

Average Stamps per Household

The total value of food stamps divided by the number of households.

Average Stamps per Person

The total value of food stamps divided by the total number of recipients.

Positive Error Rate

Dollars paid in error divided by total dollars.

Negative Error Rate

Number of erroneously closed or denied cases divided by total number of cases in sample.

Unregre ssed

Error rate reported by the state before the federal agency has accepted and finalized the results. This rate is subject to revision.

Employment and Training

IMPACT assists TANF/Food Stamp families to become self-sufficient by helping to provide education, training, and job opportunities and overcoming personal barriers to employment.

Total IMPACT Cases

The total number of active cases with IMPACT activities during the month.

IMPACT-TANF

The number of active TANF cases with IMPACT activities during the month.

IMPACT-Food Stamp

The number of active Food Stamp cases with IMPACT activities during the month.

Total Adults Employed

The total number of IMPACT adults employed during the month.

TANF Adults Employed

The total number of TANF-IMPACT participants that were reported employed during the month.

Food Stamp Adults Employed

The total number of FS-IMPACT participants that were reported employed during the month.

Total Adults ineligible due to employment

The total number of IMPACT adults cases closed during the month because of income from employment.



State of Indiana **Family and Social Services Administration**

Monthly Management Report Definitions of Elements

Child Care

Indiana's child care program provides child caring services reimbursement to eligible families participating in IMPACT, transitioning out of the TANF program, or are low income families at risk of becoming eligible for TANF.

Total Subsidized Child Care Payments

The total value of Child Care Development Fund (CCDF) Child Care Voucher Payments and CCDF Child Care Contract Payments. **Licensed Capacity of Child Care Homes** The number and licensed capacity of

licensed day care homes.

Licensed Capacity of Child Care Centers

The number and licensed capacity of licensed day care centers.

Registered Ministries

The number of registered ministries with child caring facilities. The capacity of registered ministries is not regulated.



State of Indiana
Family and Social Services Administration

Monthly Management Report Definitions of Elements

Data Source Systems

CCDF - Prodnew

State and contractor developed database collecting child care services data.

FSSA Data Warehouse

A data coordinating entity established to

prepare federal TANF reports.

ICES

Indiana Client Eligibility System is a federally certified online, integrated, eligibility system that supports the administration of TANF, Food Stamps, IMPACT, and Medicaid Eligibility.